

THE STATE OF TEXAS

§

COUNTY OF CHAMBERS

§ 8

CHAMBERS COUNTY EMERGENCY SERVICES DISTRICT NO. 1 AGENDA

January 10, 2024

Notice is hereby given that a Regular Meeting of the Board of Commissioners of the Chambers County Emergency Services District No. 1 will be held on January 10, 2024, at 6:00 p.m.; at the Winnie-Stowell Volunteer Fire Department ("WSVFD") - 825 State Highway 124, Winnie, Texas 77665.

The following matters will be considered and may be acted upon at the meeting for the following purposes:

DISCUSSION/ACTION ITEMS

- 1. Call meeting to order.
- 2. Pledge of Allegiance.
- 3. Public Comment.
- 4. Administrator Oath of Office and Statement of Officer
- 5. Discuss and approve the minutes for the December 14, 2024 Regular Meeting.
- 6. Discuss and take-action, on the District's Treasurers Report; District's expenses; and amend the District's budget, if necessary.
- 7. Receive Reports from:
 - a. Administrator, and
 - b. Chief's, including the Department's Financial Report.

- 8. Discuss and take-action, if necessary, on purchasing fire or EMS equipment and/or supplies as well as any proposed repairs, maintenance and/or testing.
- 9. Discuss and take-action, if necessary, on declaring property as surplus or salvage.
- 10. Discuss and take-action, if necessary, on approving investment policies for the District.

1	1	A 1	•
	1	Adi	ourn
1	1.	110	Ourn

A packet containing all supportive documentation for this agenda is available for inspection on Tuesday nights at the Winnie-Stowell Volunteer Fire Station, located at 825 State Highway 124, Winnie, Texas, 77665, between the hours of 7:00 p.m. and 9:00 pm.

Michelle Hardy, Administrator

Chambers County Emergency Services District #1

The Board may retire to Executive Session any time between the meetings opening and adjournment for the purpose of consultation with legal counsel pursuant to Chapter 551.071 of the Texas Government Code; discussion of personnel matters pursuant to Chapter 551.074 of the Texas Government Code; and/or, discussion of real estate acquisitions pursuant to Chapter 551.072 of the Texas Government Code. Action, if any, will be taken in open session.

Chambers County Emergency Services District No. 1 is committed to compliance with the Americans with Disabilities Act. Reasonable modifications and equal access to communications will be provided upon request. Please call Mrs. Michelle Hardy at (409) 296-4133 for information. Hearing impaired or speech disabled persons equipped with telecommunication devices for the deaf may utilize the statewide Relay Texas Program, 1-800-735-2988.

Pledge of Allegiance

Public Comment

Approval of Minutes

MINUTES OF THE REGULAR MEETING OF THE BOARD OF COMMISSIONERS OF THE CHAMBERS COUNTY EMERGENCY SERVICES DISTRICT #1

A regular meeting of the Board of Commissioners ("Board" or "Commissioners") of the Chambers County Emergency Services District No. 1 ("District") was called to order at 6:00 p.m. on the 13th day of December 2023, at the Winnie-Stowell Volunteer Fire Department ("WSVFD" or "Department") located at 825 State Highway 124, Winnie, Texas 77665 pursuant to notice duly posted according to law.

Members of the public were asked to attend in person or allowed to participate by conference call. In addition, a recording of the meeting is available upon request.

The roll was called of the Commissioner, to-wit:

Commissioners Member	Position
Mr. David Murrell	President
Mr. Brad Crone	Vice-President
Mr. Chris Barrow	Treasurer
Mr. Troy Dow	Secretary
Mr. Kenneth Thibodeaux	Assistant Treasurer

All said Commissioners were present, less David Murrell and Chris Barrow. In addition to the above-named Commissioners, the following persons were also present:

Attendee	Position
Mrs. Michelle Hardy	Administrator
Mr. Hubert Oxford, IV	Benckenstein & Oxford, LLP
Chief Greg Hollaway	Chief, WSVFD

Vice-President Crone called the meeting to order at 6:15 p.m. and lead the meeting. First, he asked those present to recite the Pledge of Allegiance and Pledge to the State Flag of Texas. Next, he asked for public comment and since there were

none, Vice-President Crone called on the Commissioners to consider the action items on the agenda.

Agenda Item No. 4 - To discuss approval of minutes for November 8, 2023 Regular Meeting.

The Vice-President directed the Commissioners to Agenda Item No. 4 and requested that the Commissioners review the minutes of the November 8, 2023 Regular Meeting.

Thereafter, Commissioner Dow made a motion to approve the minutes of the November 8, 2023 Regular Minutes. This motion was seconded by Commissioner Thibodeaux and unanimously approved by all the Commissioners.

Agenda Item No. 5 - Discuss and take-action, on the District's Treasurer's Report; District's expenses; and amend the District's budget, if necessary.

Mrs. Hardy was then called on to present the District's financial reports and Treasurer's report. (*See* Exhibit "A-1"). According to Mrs. Hardy, on December 13, 2023, the District checking account balance was \$79,615.42 not including the outstanding Comptroller's payment in the amount of \$53,755.36 that was anticipated to be deposited on December 15, 2023. After the Comptroller's payment is received, the District's checking account balance will be \$133,370.78. Following payment of invoices of \$33,314.62 and \$896.18 for payroll taxes the ending balance in the checking account will be \$99,159.98.

Turning to the invoices due, Mrs. Hardy, reported that the invoices to be paid at the meeting totaled \$33,314.62 (*See* Exhibit "A-1"). This month, Mrs. Hardy noted that there were no invoices that were out of normal.

Regarding the District's savings accounts, Mrs. Hardy informed the Commissioners that as of the meeting, the balance in the accounts were as follows:

• <u>East Chambers Money Market</u>: The balance in the Money Market account increased by \$205.38 after an interest payment to \$714,152.01;

- <u>Texas First Bank Money Market</u>: This money market account increased by \$357.80 after an interest payment to \$290,569.62 from the prior meeting;
- <u>Common Cents Credit Union</u>: The balance in the Common Cents account remained the same at \$233,187.38;
- <u>Prosperity Bank</u>: The account balance for the Prosperity Account remained the same at \$235,101.90; and
- <u>Combined Bank Balances</u>: Combined, Mrs. Hardy informed the Commissioners that the District's total cash assets were \$1,534,246.46 after the invoices were paid.

(See Exhibit "A-1").

Additionally, the Commissioners were presented with reports for: 1) Aged Payables; 2) Account reconciliation for each account; 3) Account Registers for each account; and 4) Financials for November 2023. (See Exhibit "A-2" and "A-3"). The Commissioners then reviewed and briefly discussed the November 2023 Income Statement and Balance Sheet. Lastly, Mrs. Hardy recommended that no money be transferred from the District's Checking account to the Money Market account.

After all the finances were discussed, Commissioner Thibodeaux made a motion to approve the following: 1) Treasurer's Report; 2) the District November 2023 Financial Reports; 3) pay the outstanding invoices; and 4) no money be transferred from the District's Checking account to the Money Market account. Commissioner Dow seconded the motion and the motion was unanimously approved with the consent of all the Commissioners.

Agenda Item No. 6 – Receive reports from the Administrator and Fire Chief, including the Department's Financial Report.

Vice-President Crone then called on Administrator Hardy to give her Administrator report. (*See* Exhibit "B"). Accordingly, Mrs. Hardy reported on the following:

• The "DEF pump" for Engine 22 is in and Engine 22 will be going to Siddons-Martin on the 19th.

- The Department was still waiting for a part for the compressor.
- Rescue 21 is fully in service.
- Chambers County finalized the station radio, and everything was working well.
- Registration is open for SAFE-D, which is scheduled to take place between February 22-24, 2024 at the Irving Convention Center in Irving. Let me know if you are interested in attending as hotel information will not be available until we register as there is no Host Hotel. We need to go ahead and sign up if anyone is planning on attending.
- The washer at the station went out and the VFD purchased a new one for the station.
- The Department will have three (3) meeting places for Santa this year, instead of parading through the town.

After the Commissioners reviewed and discussed the Administrator's Report, Vice-President Crone called on the Chief to present his monthly report. This month, the Chief reported that in November 2023, the District and the Department responded to eighty-seven (87) calls. A summary of the calls is set forth below:

	2023												
Incident Type	Jan-23	Feb-23	Mar-23	Apr-23	May-23	Jun-23	Jul-23	Aug-23	Sep-23	Oct-23	Nov-23	Dec-23	2023 Total
Structure Fires	0	1	1	1	2	2	3	3	3	3			19
Vehicle Fires	2	3	2	3	1	2	3	1	3	2			22
Grass/Marsh Fires	4	7	8	1	3	4	6	12	19	7			71
Trash/Unauthorized Burn	0	0	0	1	0	0	2	1	3	1			8
MVA/Jaws Rescue	10	9	9	9	10	6	13	12	6	11			95
Water Rescue/Recovery	0	0	0	0	0	_B O	0	0	0	0			0
Spills/Wash Down	2	3	2	6	0	0	10	3	4	3			33
Medical/First Responder	51	46	66	54	45	55	64	51	55	57			544
Investigation/Gas Leak/Power Line	0	0	0	0	2	3	0	0	0	0	All de		5
Alarms (False, Fire, Smoke, Co)	5	2	3	4	8	5	2	3	10	1			43
Aircraft Accident	0	0	0	0	0	0	0	0	0	0		10-07242	0
Other *	5	6	7	9	9	4	6	8	8	2			64
Mutual Aid	0	0	0	0	0	0	0	0	0	0			0
Cancelled/No Response	0	0	0	0	0	0	0	0	0	0			0
Total	79	77	98	88	80	81	109	94	111	87	0	0	904

In addition, the Chief gave his report, and in addition to what was previously discussed in the Administrator's report, the Chief informed the Board that the Station

Attendants hourly rate was going to increase to \$12.00 per hour starting on January 1, 2024. Moreover, the Department was going to transition the Station Attendants to regular twelve (12) hour schedule instead of the block scheduling they are currently using.

Lastly, the Chief directed the Commissioners to their packets for a copy of the complete run report, statistical reports, and bank account summaries. (*See* Exhibit "C").

Agenda Item No. 7 – Discuss and take-action, if necessary, on purchasing fire or EMS equipment and/or supplies as well as any proposed repairs, maintenance and/or testing and/or to declare property surplus and/or Salvage.

No action was taken on this Agenda Item.

Agenda Item No. 8 – Discuss and take-action, if necessary, on adjusting staff pay for certain holidays.

The Vice-President directed the Commissioners to Agenda Item No. 8 and requested that the Commissioners discuss holiday pay for the following six (6) holidays: 1) 4th of July; 2) Thanksgiving; 3) Christmas Eve; 4) Christmas Day; 5) New Year's Eve; and 6) New Year's Day ("Holidays"). The Administrator requested permission to pay double time for Holidays and to grant the Administrator the authority to determine the necessary days before and after a Holiday to pay the increased rate.

Thereafter, Commissioner Thibodeaux made a motion to approve the requested rate increase of double time for paid fire fighters on Holidays and to give the Administrator authority to determine the necessary days before and after a Holiday to pay the increased rate. This motion was seconded by Commissioner Dow and unanimously approved with the consent of all the Commissioners.

Agenda Item No. 9 – Discuss and take-action, if necessary, on approving investment policies for the District.

Attorney Oxford and the Administrator asked to table this agenda item because the Commissioners did not have a chance to review the proposed investment policy.

In response, Commissioner Dow made a motion to table this agenda item. This motion was seconded by Commissioner Thibodeaux and unanimously approved with the consent of all the Commissioners.

There being no further business, Vice-President Crone informed the Commissioners that the next meeting would take place on January 10, 2024 at 6:00 p.m. He then called for a motion to adjourn the meeting at 6:55 p.m. Commissioner Thibodeaux then made a motion to adjourn. This motion was seconded by Commissioner Dow with the unanimous consent of all the Commissioners present.

James B Crone
Brad Crone, Vice-President

Date: 12/13/2023

Treasure's Report

Bank Balance Outstanding Debits/Cred	its		\$	79,615.42
	Comptroller Payment		\$	53,755.36
				\$53,755.3
Bank Balance as of				\$133,370.78
4661 Jo-Anna I 4665 Aslin, Clir 4674 Barner, K 4666 Callesto, 4667 Davis, Eh 4677 Davis, Ric 4681 DeLacerd 4671 Hollaway, 4675 Hopkins,	nt aleb Daniel ren chard la, Travis Greg Matt	Administrator ESD Contracted Services	3,256.40 1,440.00 1,850.00 2,720.00 796.67 200.00 3,360.00 1,970.00	\$3,256.40
4663 Land, Buc 4670 Luke, Gal 4682 Lara, Ura 4678 Peterson, 4664 CenterPo 4668 Entergy 4669 Farm & H 4673 Heinz, Jo: 4672 Oxford IV	Sean int Energy ome shua	ESD Contracted Services ESD Contracted Services ESD Contracted Services ESD Contracted Services Utilities - Natural Gas Utilities:Electric Items for electrical for station Professional Fees: Retainer Professional Fees: Retainer	1,680.00 766.00 700.00 1,660.00 51.70 299.24 35.95 350.00 350.00	\$17,842.67
4679 Siddons-M 4680 TBCD	Martin rner Cable/Spectrum connect anagement	Engine Repairs Utilities: Water/Sewer Cable/Internet/Telephone Bill for GPS Equipment Credit Card: Hardy Insurance for new rescue Waste Management Cell Phone	3,629.98 131.55 321.79 194.52 3,218.67 3,385.00 150.15 100.00	
Total Bills		Total Bills Owed		\$33,317.62
12/14/2023		Remaining funds in Checking Account EFTPS Mainteance Fee	\$ \$	\$100,053.16 896.18 (15.00
Ending Bank Statement B	Balance	Funds remaining in ECCB Checking		\$100,934.34 \$78,882.09
Checks Pending				
11/8/2023 12/13/2023 12/13/2023 12/13/2023 Total Pending Total Check Register	Howard, Ryan Siddons-Martin Richard Davis CenterPoint Energy	ESD Contracted Services Engine Repair - Cashed 1/4 ESD Contracted Services Natural Gas	\$ \$ \$ \$	(383.33 (3,629.98 (200.00 (51.70 (4,265.01 \$74,617.08
Bank Balance Outstanding Debits/Cred	its		\$	74,617.08
1/12/2024		WILL DEPOSIT ON 1/12	\$ 66,521.01	
Daule Dalama f	10/2/2020			\$66,521.0°
Bank Balance as of	12/8/2023			\$141,138.09

Bills Owed 4688 Jo-Anna Hardy			
	Administrator	3,264.40	\$3,264.40
4689 Aslin, Clint	ESD Contracted Services	1,680.00	40,20 0
4697 Barner, Kaleb	ESD Contracted Services	2,026.33	
4690 Callesto, Daniel	ESD Contracted Services	3,980.00	
4691 Davis, Ehren	ESD Contracted Services	390.00	
4704 DeLacerda, Travis	ESD Contracted Services	4,080.00	
4694 Hollaway, Greg	ESD Contracted Services	3,650.00	
4698 Hopkins, Matt	ESD Contracted Services	1,200.00	
4711 Land, Buddy	ESD Contracted Services	2,000.00	
4693 Luke, Gabe	ESD Contracted Services	671.00	
4700 Peterson, Sean	ESD Contracted Services	1,345.00	
4710 CenterPoint Energy	Utilities - Natural Gas	104.84	
4692 Entergy	Utilities:Electric	326.83	
4696 Heinz, Joshua	Professional Fees: Retainer	350.00	
4695 Oxford IV. Hubert	Professional Fees: Retainer	350.00	
4701 Siddons-Martin	Engine 22 Repair - DEF tank and Kussmaul	4,216.38	
4702 Southside Bank	PMT #7 Super Pumper/Tanker Payment	68,794.20	
4703 TBCD	Utilities: Water/Sewer	150.35	
4709 Time Warner Cable/Spectrum	Cable/Internet/Telephone	321.82	
4705 Verizon Connect	Bill for GPS Equipment	113.70	
4706 Visa	Credit Card: Hardy	148.02	
4707 Waste Management	Waste Management	150.15	
4708 Winnie-Dodge	D-21 Truck Repair	328.28	
4699 Hardy, Michelle	Cell Phone	100.00	
,			
Total Bills	Total Bills Owed		\$99,741.30
	Remaining funds in Checking Account		\$41,396.79
1/10/0004			. ,
1/12/2024	EFTPS	\$	888.18
	FIPS Funds remaining in ECCB Checking	\$. ,
East Chambers Money Market 15001407		·	888.18 \$42,284.97
East Chambers Money Market 15001407 12/13/2023 Beginning Balance		\$	888.18 \$42,284.97 714,152.01
East Chambers Money Market 15001407		·	888.18 \$42,284.97
East Chambers Money Market 15001407 12/13/2023 Beginning Balance 12/31/2023 Interest Earned (.35%) Transfer to Main Checki	Funds remaining in ECCB Checking	·	888.18 \$42,284.97 714,152.01
East Chambers Money Market 15001407 12/13/2023 Beginning Balance 12/31/2023 Interest Earned (.35%)	Funds remaining in ECCB Checking	·	888.18 \$42,284.97 714,152.01
East Chambers Money Market 15001407 12/13/2023 Beginning Balance 12/31/2023 Interest Earned (.35%) Transfer to Main Checki	Funds remaining in ECCB Checking	·	888.18 \$42,284.97 714,152.01 \$212.29
East Chambers Money Market 15001407 12/13/2023 Beginning Balance 12/31/2023 Interest Earned (.35%) Transfer to Main Checki 1/10/2024 Currently in East Cham	Funds remaining in ECCB Checking	·	888.18 \$42,284.97 714,152.01 \$212.29
East Chambers Money Market 15001407 12/13/2023 Beginning Balance 12/31/2023 Interest Earned (.35%) Transfer to Main Checki 1/10/2024 Currently in East Cham Texas First Bank Money Market 10043511	Funds remaining in ECCB Checking	·	888.18 \$42,284.97 714,152.01 \$212.29 \$714,364.30
East Chambers Money Market 15001407 12/13/2023 Beginning Balance 12/31/2023 Interest Earned (.35%) Transfer to Main Checki 1/10/2024 Currently in East Chan Texas First Bank Money Market 10043511 12/13/2023 Beginning Balance 12/29/2023 Interest Earned (.47%)	Funds remaining in ECCB Checking ing nbers Money Market	·	888.18 \$42,284.97 714,152.01 \$212.29 \$714,364.30 \$290,569.62
East Chambers Money Market 15001407 12/13/2023 Beginning Balance 12/31/2023 Interest Earned (.35%) Transfer to Main Checki 1/10/2024 Currently in East Chan Texas First Bank Money Market 10043511 12/13/2023 Beginning Balance	Funds remaining in ECCB Checking ing nbers Money Market	·	888.18 \$42,284.97 714,152.01 \$212.29 \$714,364.30 \$290,569.62 \$370.18
East Chambers Money Market 15001407 12/13/2023 Beginning Balance 12/31/2023 Interest Earned (.35%) Transfer to Main Checki 1/10/2024 Currently in East Chan Texas First Bank Money Market 10043511 12/13/2023 Beginning Balance 12/29/2023 Interest Earned (.47%) 1/10/2024 Currently in Texas First Common Cents Credit Union	Funds remaining in ECCB Checking ing nbers Money Market	·	888.18 \$42,284.97 714,152.01 \$212.29 \$714,364.30 \$290,569.62 \$370.18 \$290,939.80
East Chambers Money Market 15001407 12/13/2023 Beginning Balance 12/31/2023 Interest Earned (.35%) Transfer to Main Checki 1/10/2024 Currently in East Chan Texas First Bank Money Market 10043511 12/13/2023 Beginning Balance 12/29/2023 Interest Earned (.47%) 1/10/2024 Currently in Texas First Common Cents Credit Union 12/13/2023 Beginning Balance	Funds remaining in ECCB Checking ing nbers Money Market st Bank Money Market	·	888.18 \$42,284.97 714,152.01 \$212.29 \$714,364.30 \$290,569.62 \$370.18 \$290,939.80 \$233,187.38
East Chambers Money Market 15001407 12/13/2023 Beginning Balance 12/31/2023 Interest Earned (.35%) Transfer to Main Checki 1/10/2024 Currently in East Chan Texas First Bank Money Market 10043511 12/13/2023 Beginning Balance 12/29/2023 Interest Earned (.47%) 1/10/2024 Currently in Texas First Common Cents Credit Union 12/13/2023 Beginning Balance 12/13/2023 Regular Share Account	Funds remaining in ECCB Checking ing nbers Money Market st Bank Money Market	·	888.18 \$42,284.97 714,152.01 \$212.29 \$714,364.30 \$290,569.62 \$370.18 \$290,939.80
East Chambers Money Market 15001407 12/13/2023 Beginning Balance 12/31/2023 Interest Earned (.35%) Transfer to Main Checki 1/10/2024 Currently in East Chan Texas First Bank Money Market 10043511 12/13/2023 Beginning Balance 12/29/2023 Interest Earned (.47%) 1/10/2024 Currently in Texas Firs Common Cents Credit Union 12/13/2023 Beginning Balance 12/13/2023 Regular Share Account Interest Rate (4.24%)	Funds remaining in ECCB Checking ing nbers Money Market st Bank Money Market	·	888.18 \$42,284.97 714,152.01 \$212.29 \$714,364.30 \$290,569.62 \$370.18 \$290,939.80 \$233,187.38 \$5.00
East Chambers Money Market 15001407 12/13/2023 Beginning Balance 12/31/2023 Interest Earned (.35%) Transfer to Main Checki 1/10/2024 Currently in East Chan Texas First Bank Money Market 10043511 12/13/2023 Beginning Balance 12/29/2023 Interest Earned (.47%) 1/10/2024 Currently in Texas First Common Cents Credit Union 12/13/2023 Beginning Balance 12/13/2023 Regular Share Account Interest Rate (4.24%) 1/10/2024 Common Cents Credit	Funds remaining in ECCB Checking ing nbers Money Market st Bank Money Market	·	888.18 \$42,284.97 714,152.01 \$212.29 \$714,364.30 \$290,569.62 \$370.18 \$290,939.80 \$233,187.38
East Chambers Money Market 15001407 12/13/2023 Beginning Balance 12/31/2023 Interest Earned (.35%) Transfer to Main Checki 1/10/2024 Currently in East Chan Texas First Bank Money Market 10043511 12/13/2023 Beginning Balance 12/29/2023 Interest Earned (.47%) 1/10/2024 Currently in Texas First Common Cents Credit Union 12/13/2023 Beginning Balance 12/13/2023 Regular Share Account Interest Rate (4.24%) 1/10/2024 Common Cents Credit Prosperity Bank 620000795	Funds remaining in ECCB Checking ing nbers Money Market st Bank Money Market	·	888.18 \$42,284.97 714,152.01 \$212.29 \$714,364.30 \$290,569.62 \$370.18 \$290,939.80 \$233,187.38 \$5.00
East Chambers Money Market 15001407 12/13/2023 Beginning Balance 12/31/2023 Interest Earned (.35%) Transfer to Main Checki 1/10/2024 Currently in East Chan Texas First Bank Money Market 10043511 12/13/2023 Beginning Balance 12/29/2023 Interest Earned (.47%) 1/10/2024 Currently in Texas First Common Cents Credit Union 12/13/2023 Beginning Balance 12/13/2023 Regular Share Account Interest Rate (4.24%) 1/10/2024 Common Cents Credit Prosperity Bank 620000795 12/13/2023 Beginning Balance	Funds remaining in ECCB Checking ing nbers Money Market st Bank Money Market	·	888.18 \$42,284.97 714,152.01 \$212.29 \$714,364.30 \$290,569.62 \$370.18 \$290,939.80 \$233,187.38 \$5.00
East Chambers Money Market 15001407 12/13/2023 Beginning Balance 12/31/2023 Interest Earned (.35%) Transfer to Main Checki 1/10/2024 Currently in East Chan Texas First Bank Money Market 10043511 12/13/2023 Beginning Balance 12/29/2023 Interest Earned (.47%) 1/10/2024 Currently in Texas First Common Cents Credit Union 12/13/2023 Beginning Balance 12/13/2023 Regular Share Account Interest Rate (4.24%) 1/10/2024 Common Cents Credit Prosperity Bank 620000795	Funds remaining in ECCB Checking ing nbers Money Market st Bank Money Market	·	888.18 \$42,284.97 714,152.01 \$212.29 \$714,364.30 \$290,569.62 \$370.18 \$290,939.80 \$233,187.38 \$5.00

Current Cash Assets	
1/10/2024 Checking	\$95,446.35
1/10/2024 East Chambers Money Market	\$714,364.30
1/10/2024 Texas First Bank Money Market	\$290,939.80
1/10/2024 Common Cents Credit Union	\$233,187.38
1/10/2024 Prosperity Bank	\$235,101.90
1/10/2024 Bills Owed	-\$99,741.30
1/12/2024 EFTPS	\$888.18
1/12/2024 Total Cash Assets	\$1,470,186.61

	Due Date	Vendor	Payoff Year	Payoff Year	Annual Payment
	2/1/2025	Southside Bank	Super Pumper/Tanker Loan	2028	\$68,794.20
					\$68,794.20
			S ADE CODDECT AND IN		
		DGE, THESE FIGURE RICT'S INVESTMENT F	S ARE CORRECT AND IN		
COMI LIANCE V	WITH THE BIOTI	(IOTO IIVEOTWENT	OLIO1.		
_	A				
_	Chyle Barrow, Treasurer				
	James B,C	rose, Vice President		Date	_
	26	+2110			
16-	1 / Chi	ell Thebodens	1		
TIER	Chris	Darrow, Treasurer (775)757	_		_
	MIDOLOGIA			Date	

Chambers county ESD 1 A/P Aging Summary All Transactions

	Current	1 - 30	31 - 60	61 - 90	> 90	TOTAL
Buddy Land	2,000.00	0.00	0.00	0.00	0.00	2,000.00
CenterPoint Energy	104.84	0.00	0.00	0.00	0.00	104.84
Charter Communications	321.82	-9.00	0.00	0.00	0.00	312.82
Clint Aslin	1,680.00	0.00	0.00	0.00	0.00	1,680.00
Daniel Callesto	3,980.00	0.00	0.00	0.00	0.00	3,980.00
Ehren Davis	390.00	0.00	0.00	0.00	0.00	390.00
Entergy	326.83	0.00	0.00	0.00	0.00	326.83
Gabe Luke	671.00	0.00	0.00	0.00	0.00	671.00
Greg Hollaway	3,650.00	0.00	0.00	0.00	0.00	3,650.00
Hubert Oxford	350.00	0.00	0.00	0.00	0.00	350.00
Josh Heinz	350.00	0.00	0.00	0.00	0.00	350.00
Kaleb Barner	2,026.33	0.00	0.00	0.00	0.00	2,026.33
Matt Hopkins	1,200.00	0.00	0.00	0.00	0.00	1,200.00
Michelle Hardy	100.00	0.00	0.00	0.00	0.00	100.00
sean peterson	1,345.00	0.00	0.00	0.00	0.00	1,345.00
Siddons-Martin Emergency Group	4,216.38	0.00	0.00	0.00	0.00	4,216.38
Southside Bank	68,794.20	0.00	0.00	0.00	0.00	68,794.20
TBCD	150.35	0.00	0.00	0.00	0.00	150.35
Travis DeLacerda	4,080.00	0.00	0.00	0.00	0.00	4,080.00
Verizon Connect	113.70	0.00	0.00	0.00	0.00	113.70
Visa	148.02	0.00	0.00	0.00	0.00	148.02
Waste Management	150.15	0.00	0.00	0.00	0.00	150.15
Winnie Dodge	328.28	0.00	0.00	0.00	0.00	328.28
ГОТАL	96,476.90	-9.00	0.00	0.00	0.00	96,467.90

Results

Chambers Co ESD 1 Authority Code: 5036543

Select a month ▼

Allocation Period: Jan 2024

Total Period

68,149.80

Collections::

Prior Period

1,504.60

Collections:

Current Period

60,953.29

Collections:

Future Period

614.80

Collections:

Audit Collections:

4,155.12

Unidentified:

12.09

Single Local Rate

909.90

Collections:

Service Fee:

1,363.00

Current Retained:

1,335.74

Prior Retained:

1,069.96

Net Payment

66,521.02

68 149.80 66521.02 1628.78

4000- Sales Toy Income) \$14,521.02

6204 Res

< \$ 1628.787









CHAMBERS COUNTY EMERGENCY SERVICE DISTRICT #1 825 HWY 124 TX 77665 WINNIE

2701.44

15000907

11/30 12/31/2023 1

*****	COMMERCIA	L CHECKIN	VG ***	***# 15	5000907 PRE	VIOUS BA	ALANCE	84,	501.30
Date	Debits /	Credits	1	Descripti	ion				
12/08	5	3,755.36	CPA STA	TE FISCAL	_	INV-PAY	YMTS	ACH	DEPOSIT
12/15	896.	18	IRS		USATAXPYM	2703749	91234270	1 ACH	DEBIT
12/31	15.	00	MAINTEN	ANCE FEE					
25-0250 4 -03-050 (200)									
NUM	BERED CHEC	KS							
#	Date	. Amount	#	Date	Amount	#	Date	Amo	ount
4648	12/05	350.00	4661	*12/14	3,256.40	4662	12/27	32	21.79
4663	12/15	1,680.00	4665	*12/19	1,440.00	4666	12/15	2,72	0.00
4667	12/26	796.67	4668	12/19	299.29	4669	12/18	3	5.95
4670	12/18	766.00	4671	12/20	1,970.00	4672	12/29	35	50.00
4673	12/19	350.00	4674	12/14	1,850.00	4675	12/15	70	00.00
4676	12/14	100.00	4678	*12/18	1,660.00	4680	*12/18	13	31.55
4681	12/15	3,360.00	4682	12/15	700.00	4683	12/21	19	91.52
4684	12/19	3,385.00	4685	12/28	3,218.67	4686	12/22	15	0.15
DAIL	Y BALANCE	INFORMAT:	ION						
Date	Bala	nce	Date.	Ba	alance	Date	1	Baland	ce
12/05	84,1	51.30	12/08	137	7,906.66	12/14	1 13	32,700	.26
12/15	122,6	44.08	12/18	120	0,050.58	12/19	9 1:	14,576	.29
12/20	112,6	06.29	12/21	112	2,414.77	12/22	2 1:	12,264	1.62
12/26	111,4	67.95	12/27	113	1,146.16	12/28	3 10	07,927	7.49
12/29	107,5	77.49	12/31	10	7,562.49				

CHECKING 84,501.30 25 30,679.17 1 53,755.36 15.00 107,562.49 24

** THE FOLLOWING DOES NOT PERTAIN TO COMMERCIAL ACCOUNTS ** IN CASE OF ERRORS OR QUESTIONS ABOUT YOUR ELECTRONIC TRANSFERS

WRITE US AT P.O. DRAWER N. ANAHUAC, TX 77514 OR CALL US AT 409-267-3106 AS SOON AS YOU CAN.

It you think your statement is wrong or if you need more information about a transfer on the statement or receipt, we must hear from you no later than 60 days after we send you the FIRST statement on which the error or problem appeared.

- (1) Tell us your name and account number.
- (2) Describe the error or the transfer you are unsure about, and explain as clearly as you can why you believe there is an error or why you need more information.
- (3) Tell us the dollar amount of the suspected error.

We will investigate your complaint and will correct any error promptly. If a notice of an error involves an electronic fund transaction that was not initiated within the United States or its territories or possessions, or involves a transaction resulting from a point-of-sale debit card transaction, the applicable time period for provisional credit is 10 business days and 90 calendar days to investigate. For new accounts we will have 20 business days to resolve an alleged error and 90 calendar days to complete the investigation, rather than 45. An account is considered a new account for 30 days after the first deposit is made, if you are a new customer.

THIS IS PROVIDED TO HE	T D VOU DALANCE	CHECKS OUTSTANDING		
		NO AMOU	NT	
YOUR STATE	EMENI	, , , , , , , , , , , , , , , , , , ,		
COURTAINS	5			
YO UR BALANCE HOWN ON THIS STATEMENT	9			
OVVIV CIVIT, NO O MI EMERY			:	
ADD + (IF ANY)	s	· · · · · · · · · · · · · · · · · · ·		
DEPOSITS NOT SHOWN THIS STATEMENT			:	
TOTAL	s	:		
SUBTRACT - (IF ANY)	\$			
CHECKS OUTSTANDING				
BALANCE	\$	<u> </u>		
SHOULD AGREE WITH YOUR	CHECK BOOK BALANCE			
90227,01122				
		TOTAL		

IN CASE OF ERRORS OR QUESTIONS ABOUT YOUR STATEMENT

If you think your statement is wrong, or if you need more information about a transaction on your statement, write us on a separate sheet at the address shown above as soon as possible. We must hear from you no later than 60 days after we sent you the first statement on which the error or problem appeared. You can telephone us but doing so will not preserve your rights.

In your letter, give us the following information:

- (1) Your name and account number.
- (2) The dollar amount of the suspected error..
- (3) Describe the error and explain, if you can, why you believe there is an error. If you need more information, describe the item you are unsure about.

You do not have to pay any amount in question while we are investigating, but you are still obligated to pay the parts of your statement that are not in question. While we investigate your question, we cannot report you as definquent or take any action to collect the amount you question.

PLEASE EXAMINE THIS STATEMENT AT ONCE.
If no error is reported within 60 days, the account will be considered correct.
PLEASE NOTIFY US IN WRITING OF CHANGE OF ADDRESS.

		East Chembers County Bank	4648
CHAME 825 HIGHWA WINNIE, TX			11/8/2023
PAY TO THE	Hubert Oxford		\$ "350.00
	ndred Fifty and 00/100******		DOLLAR
,	lubert Oxford	WALE WALE TO A THOUSE SOUNTER	theloley .
мемо		ALTHORESO SIGNATURE	

15000907 12/05/2023 4648 \$350.00



15000907 12/14/2023 4661 \$3,256.40




15000907 12/27/2023 4662 \$321.79



15000907 12/15/2023 4663 \$1,680.00

CHAMBERS COUNTY ESD #1 825 HIGHWAY 124 WINNIE, TX 77665	East Chambers County Bank	4665 #-78/13/ #2555.mm 12/13/2023
ONE Thousand Four Hundred Forty and 00/100*		**1,440.00 DOLLARS
MEMO NOVEMBER ZUZJ.	Loris 2: 15000 Core	

15000907 12/19/2023 4665 \$1,440.00



15000907 12/15/2023 4666 \$2,720.00

CHAMBERS COUNTY ESD #1	East Chambers County Bank	4667 # 741111 #0155
WIFEE, TX 77065		12/13/2023
AYTOTHE Ehren Davis		\$ "796.67
, Seven Hundred Ninety-Six and 67/100***********************************		DOULARS
Ehren Davis	AND THE PERSON OF THE PERSON O	
	WATER AND	
		leder :

15000907 12/26/2023 4667 \$796.67




	East Chambers County Bank	4669
CHAMBERS COUNTY ESD #1 825 HIGHWAY 124 WINNIE, TX 77865	12/13	8478131 867833,889 /2023
N .		
PAY TO THE Farm & Home ORDER OF	\$ ~36.9	5
Thirty-Five and 95/100***********************************		DOLLAR
Farm & Home		
	MATE ATTE	
tomas	Marie Kon It Hubsday	c .
MEMO	AUTHORIZED SIGNATURE	
INV # FC10-31117		
	11131071624 150009024	


15000907 12/18/2023 4669 \$35.95

	ERS COUNTY ESD #1	East Chambera County Bank	4670 86-256/137
825 HIGHWAY WINNE, TX 7			12/13/2023
PAY TO THE ORDER OF	Gabe Luke	* × × ×	\$ **766.00
	ndred Sixty-Six and 00/100		DOLLAF
		VALID NAME	
		WALID VALIF	Chaden
MEMO		NO INCOME DE LA CONTRACTION DE	
	ember 2023	435	


15000907 12/18/2023 4670 \$766.00



15000907 12/20/2023 4671 \$1,970.00



15000907 12/29/2023 4672 \$350.00



15000907 12/19/2023 4673 \$350.00



15000907 12/14/2023 4674 \$1,850.00



15000907 12/15/2023 4675 \$700.00



15000907 12/14/2023 4676 \$100.00

	East Chambers County Bank 46	78
CHAMBERS COUNTY ESD #1 829 HIGHWAY 124 WINNE, TX 77895		716/1131 FCS.##8
PAY TO THE sean peterson	\$ ~1,660.00	
One Thousand Six Hundred Sixty and 00/100****** sean peterson	e vario mari	DLL AR
MEMO	(VALID WALL) * VALID WALL *	
November 2023	Core	

15000907 12/18/2023 4678 \$1,660.00



15000907 12/18/2023 4680 \$131.55

CHAMBERS COUNTY ESD #1	East Chambers County Bank	4681 #-710133 #07555.4998
WINNE, TX 77866		12/13/2023
PAY TO THE Travis DeLacerda		\$ **3,360.00
Three Thousand Three Hundred Sixty and 00/100*	······	DOLLARS
	VALID WALL	
32-32	O VALID VALID OX THE FILE	last
MEMO November 2023	AUTHORIZED SEGNATURE	
#004681# #11310	71676 150009070	

15000907 12/15/2023 4681 \$3,360.00

CHAMBERS COUNTY ESD #1 825 HIGHWAY 124 WINNIE, TX 77985	East Chambers Count	y Bank 4682 88-784/19 B CRISS.MI 12/13/2023
PAY TO THE Ura Lara ORDER OF		\$ "700,00 DOLLA
MEMO November 2023	WALE VALL WALE VALL WALE VALL WALE VALL	Il Hildrey
004682 1	113107162: 150004024	0.00

15000907 12/15/2023 4682 \$700.00

Account: 15000907 PG 5 OF 5

	East Chambers County	Bank 4683
CHAMBERS COUNTY ESD #1 825 HOLHWAY 124 WINNIE, TX 77065	H.	######################################
PAY TO THE Verizon Connect One Hundred Ninety-One and 52/100****		***************************************
PO BOX 15043	AVAIVA (L.)	DOLLA
Albany, NY 12212-5043	MANTE ATT.	The Inday
МЕМО ACCT 100000158418	AUTHORISED SCAN	ATURE MEAT SENSITIVE
004683 #11310	nings ironanond	

15000907 12/21/2023 4683 \$191.52

	East Chembers County Bank	4684
CHAMBERS COUNTY ESD #1 825 HIGHWAY 124 WINNE, TX 77866	12/1	#75/13 #755/# 3/2023
PAY TO THE VFIS ORDER OF	\$ "3,3	35.00
Three Thousand Three Hundred Eighty-Fi	e and 00/100	DOLLAF
MEMO ACCT: WINNSTO-01	WALL	

CHAMBERS COUNTY ESD #1	East Chambers County Bank	4685 m-11(1)12
825 HIGHWAY 124 WINNIE, TX 77665		12/13/2023
		12713/2023
PAY TO THE Visa ORDER OF		\$ **3,218.67
Three Thousand Two Hundred Eighteen and 67	7/100	DOLLAS
BON VILLE BUT THE STATE OF	Charles Warry To supply of	DOLLAS
Vida	V GW	
	VALD WALL (-W :	1 Rolens
MEMO VISA - XXXX 6439	AUTHORITIES STORAGE	CAT BENGITIVE
		- KW

15000907 12/28/2023 4685 \$3,218.67

CHAMBERS COUNTY ESD #1	East Chambers County Bank	4686 # 7167131 #GHGE ###
825 HIGHWAY 174 WINNE, TX 77665		2/13/2023
PAY TO THE Waste Management ORDER OF.	\$"	150 15
One Hundred Fifty and 15/100	7	DOLLAR
Waste Management AS PAYMENT AGENT PO BOX 660345 Dallas, TX 75266-0345	E VALUE VALLE • VALUE VALLE • VALUE VALLE • VALUE VALLE	lux.
000095966263003	An-on the countries	_
#004686# #11310?	162: 15000907=	

15000907 12/22/2023 4686 \$150.15

Chambers county ESD 1 Reconciliation Detail

1010 · CHECKING, Period Ending 12/31/2023

Туре	Date	Num	Name	Clr	Amount	Balance
Beginning Balance	e					84,501.30
Cleared Tran						
Checks a	nd Payments - 26	items				
Bill Pmt -Check	11/08/2023	4648	Hubert Oxford	X	-350.00	-350.00
Bill Pmt -Check	12/13/2023	4684	VFIS	X	-3,385.00	-3,735.00
Bill Pmt -Check	12/13/2023	4681	Travis DeLacerda	Х	-3,360.00	-7,095.00
Paycheck	12/13/2023	4661	Jo-Anna M Hardy	Х	-3,256.40	-10,351.40
Bill Pmt -Check	12/13/2023	4685	Visa	Х	-3,218.67	-13,570.07
Bill Pmt -Check	12/13/2023	4666	Daniel Callesto	X	-2.720.00	-16,290.07
Bill Pmt -Check	12/13/2023	4671	Greg Hollaway	X	-1,970.00	-18,260.07
Bill Pmt -Check	12/13/2023	4674	Kaleb Barner	â	-1,850.00	-20,110.07
Bill Pmt -Check	12/13/2023	4663	Buddy Land	â	-1,680.00	-21,790.07
Bill Pmt -Check	12/13/2023	4678	sean peterson	â	-1,660.00	
Bill Pmt -Check	12/13/2023	4665	Clint Aslin	â	. • • • • • • • • • • • • • • • • • • •	-23,450.07
Bill Pmt -Check	12/13/2023	4667		â	-1,440.00 -206.67	-24,890.07
Bill Pmt -Check			Ehren Davis		-796.67	-25,686.74
	12/13/2023	4670	Gabe Luke	X	-766.00	-26,452.74
Bill Pmt -Check	12/13/2023	4675	Matt Hopkins	X	-700.00	-27,152.74
Bill Pmt -Check	12/13/2023	4682	Ura Lara	X	-700.00	-27,852.74
Bill Pmt -Check	12/13/2023	4672	Hubert Oxford	X	-350.00	-28,202.74
Bill Pmt -Check	12/13/2023	4673	Josh Heinz	X	-350.00	-28,552.74
Bill Pmt -Check	12/13/2023	4662	Charter Communica	Х	-321.79	-28,874.53
Bill Pmt -Check	12/13/2023	4668	Entergy	X	-299.29	-29,173.82
Bill Pmt -Check	12/13/2023	4683	Verizon Connect	X	-191.52	-29,365.34
Bill Pmt -Check	12/13/2023	4686	Waste Management	Х	-150.15	-29,515.49
Bill Pmt -Check	12/13/2023	4680	TBCD	Х	-131.55	-29,647.04
Bill Pmt -Check	12/13/2023	4676	Michelle Hardy	Х	-100.00	-29,747.04
Bill Pmt -Check	12/13/2023	4669	Farm & Home	X	-35.95	-29,782,99
Check	12/15/2023	EFT	EFTPS	X	-896.18	-30,679.17
Check	12/31/2023		•	x	-15.00	-30,694.17
Total Ched	cks and Payments			_	-30,694.17	-30,694.17
	and Credits - 1 ite	∍m				
Deposit	12/08/2023			х _	53,755.36	53,755.36
Total Depo	osits and Credits			_	53,755.36	53,755.36
Total Cleared	Transactions			_	23,061.19	23,061.19
Cleared Balance					23,061.19	107,562.49
Uncleared To						
	nd Payments - 5 I					
General Journal	11/01/2023	1			-368,595.39	-368,595.39
Bill Pmt -Check	11/08/2023	4653	Ryan Howard		-383.33	-368,978.72
Bill Pmt -Check	12/13/2023	4679	Siddons-Martin Eme		-3,629.98	-372,608.70
Bill Pmt -Check	12/13/2023	4677	Richard Davis		-200.00	-372,808.70
Bill Pmt -Check	12/13/2023	4664	CenterPoint Energy	_	-51.70	-372,860.40
Total Ched	cks and Payments			_	-372,860.40	-372,860.40
Total Unclear	red Transactions			_	-372,860.40	-372,860.40
Register Balance as	s of 12/31/2023			_	-349,799.21	-265,297.91
Ending Balance					-349,799.21	-265,297.91

8:45 AM 01/10/24

Chambers county ESD 1 Reconciliation Summary 1010 · CHECKING, Period Ending 12/31/2023

	Dec 31, 23	
Beginning Balance		84,501.30
Cleared Transactions		
Checks and Payments - 26 items	-30,694.17	
Deposits and Credits - 1 item	53,755.36	
Total Cleared Transactions	23,061.19	
Cleared Balance		107,562.49
Uncleared Transactions		
Checks and Payments - 5 items	-372,860.40	
Total Uncleared Transactions	-372,860.40	
Register Balance as of 12/31/2023		-265,297.91
Ending Balance		-265,297.91

TELEPHONE BANKING (409) 945-9889 (281) 538-2226 (855) 355-TFB1 (8321) BOOKKEEPING (409) 948-1993

Helping Texans Build Texas
www.texasfirst.bank
3000 FM 1764 • La Marque, TX 77568-2452
Return Service Requested

1 CHAMBERS COUNTY EMERGENCY SERVICES DISTRICT 1 821 STATE HIGHWAY 124 WINNIE TX 77665-7801

Page

1 of 1

Account Number:

10043511

Date

12/29/23

EM

PUBLIC FUNDS TIEGREDMINERS COUNTY EMERGENCY SERVICES

Acct 10043511

Summary of Activity Since Your Last Statement

	Beginning Balance	12/01/23	290,569.62	ALCO DE
	Deposits / Misc Credits	1	370.18	
	Withdrawals / Misc Debits	0	.00	
**	Ending Balance	12/31/23	290,939.80	**
	Service Charge		.00	
	Interest Paid Thru 12/31/23		370.18	
	Interest Paid Year To Date		3,980.34	
	Annual Percentage Yield Ea	rned	1.51	
	Number of Days for A.P.Y.E.		31	1767
	Average Balance for A.P.Y.E		290,569.62	
	Minimum Balance		290,569	

	Total for this period	Total year-to-date
Total Overdraft Fees	\$.00	\$.00
Total Returned Item Fees	\$.00	\$.00

Deposits and Other Credits

Date	Amount	Activity Description
12/29	370.18	Interest Paid

Daily Balance Summary

Date	Balance	Date	Balance	Date	Balance
12/29	290,939.80				24141100

Have questions about your account? You can now chat with a LIVE banker Monday - Friday 8AM to 5PM CT in your Oline Banking or TFB Mobile App. Menu > Chat With Us

Chambers county ESD 1 Reconciliation Detail

1011 · CHECKING TEXAS FIRST BANK, Period Ending 12/31/2023

Туре	Date	Num	Name	Cir	Amount	Balance
***********	ansactions and Credits - 1 ite			_ _ _		290,569.62
Deposit	12/29/2023	711)		X	370.18	370.18
Total De	posits and Credits				370.18	370.18
Total Clear	ed Transactions			_	370.18	370.18
Cleared Balance					370.18	290,939.80
Checks General Journal	Transactions and Payments - 1 it 11/01/2023	e m 3		_	-290,211.82	-290,211.82
Total Ch	ecks and Payments				-290,211.82	-290,211.82
Deposit Deposit	s and Credits - 1 ite 12/08/2023	m		_	0.00	0.00
Total De	posits and Credits				0.00	0.00
Total Uncle	ared Transactions				-290,211.82	-290,211.82
Register Balance	as of 12/31/2023				-289,841.64	727.98
Ending Balance					-289,841.64	727.98

9:17 AM 01/10/24

Chambers county ESD 1

Reconciliation Summary
1011 · CHECKING TEXAS FIRST BANK, Period Ending 12/31/2023

	Dec 31, 23	
Beginning Balance Cleared Transactions		290,569.62
Deposits and Credits - 1 item	370.18	
Total Cleared Transactions	370.18	
Cleared Balance		290,939.80
Uncleared Transactions		
Checks and Payments - 1 item	-290,211.82	
Deposits and Credits - 1 item	0.00	
Total Uncleared Transactions	-290,211.82	
Register Balance as of 12/31/2023	<u> </u>	727.98
Ending Balance		727.98









CHAMBERS COUNTY EMERGENCY SERVICE DISTRICT #1 825 HWY 124 TX 77665 WINNIE

15000907

11/30 12/31/2023

***** MONEY MARKET *****# 15001407 PREVIOUS BALANCE 714,152.01
Date Debits / Credits Description

12/31

212.29 INTEREST

CHECKING 714,152.01

1 212.29

714,364.30 0

THE FOLLOWING DOES NOT PERTAIN TO COMMERCIAL ACCOUNTS ** IN CASE OF ERRORS OR QUESTIONS ABOUT YOUR ELECTRONIC TRANSFERS

WRITE US AT P.O. DRAWER N, ANAHUAC, TX 77514 OR CALL US AT 409-267-3106 AS SOON AS YOU CAN.

If you think your statement is wrong or if you need more information about a transfer on the statement or receipt, we must hear from you no later than 60 days after we send you the FIRST statement on which the error or problem appeared.

- (1) Tell us your name and account number.
- (2) Describe the error or the transfer you are unsure about, and explain as clearly as you can why you believe there is an error or why you need more information.
- (3) Tell us the dollar amount of the suspected error.

We will investigate your complaint and will correct any error promptly. If a notice of an error involves an electronic fund transaction that was not initiated within the United States or its territories or possessions, or involves a transaction resulting from a point-of-sale debit card transaction, the applicable time period for provisional credit is 10 business days and 90 calendar days to investigate. For new accounts we will have 20 business days to resolve an alleged error and 90 calendar days to complete the investigation, rather than 45. An account is considered a new account for 30 days after the first deposit is made, if you are a new customer.

THIS IS PROVIDED TO H	FEP VOLUBALIANCE	CHECKS OUTSTANDING
YOUR STATE		NO. AMOUNT
TOCKOTAL	LIVILLIN I	
YOUR BALANCE	\$	
HOWN ON THIS STATEMENT		
A END A ALTE A A D.C.	•	<u>,</u>
ADD + HF ANY) DEPOSITS NOT SHOWN	5	
ON THIS STATEMENT		
TOTAL	S	· · · · · · · · · · · · · · · · · · ·
CHRIDACE SEALOG		
SUBTRACT - (IF ANY) CHECKS OUTSTANDING	\$	
CHECKS OCTOTANDING		
BALANCE	\$	
SHOULD AGREE WITH YOUR	CHECK BOOK BYLYNCE	,
SHOOLD AGILL WITH FOOK	CHECK BOOK BALAINCE	
		· · · · · · · · · · · · · · · · · · ·
		TOTAL

IN CASE OF ERRORS OR QUESTIONS ABOUT YOUR STATEMENT

If you think your statement is wrong, or if you need more information about a transaction on your statement, write us on a separate sheet at the address shown above as soon as possible. We must hear from you no later than 60 days after we sent you the first statement on which the error or problem appeared. You can telephone us but doing so will not preserve your rights.

In your letter, give us the following information:

- : 1) Your name and account number.
- (2) The dollar amount of the suspected error..
- (5) Describe the error and explain, if you can, why you believe there is an error. If you need more information, describe the item you are unsure about.

You do not have to pay any amount in question while we are investigating, but you are still obligated to pay the parts of your statement that are not in question. While we investigate your question, we cannot report you as delinquent or take any action to collect the amount you question.

PLEASE EXAMINE THIS STATEMENT AT ONCE.
If no error is reported within 60 days, the account will be considered correct.
PLEASE NOTIFY US IN WRITING OF CHANGE OF ADDRESS.

Chambers county ESD 1 Reconciliation Detail

1020 · MONEY MARKET SAVINGS, Period Ending 12/31/2023

Туре	Date	Num	Name	Cir	Amount	Balance
Beginning Balance Cleared Trans		.m				714,152.01
Deposit Deposits t	12/31/2023	111		x	212.29	212.29
Total Depo	sits and Credits				212.29	212.29
Total Cleared	Transactions				212.29	212.29
Cleared Balance					212.29	714,364.30
Uncleared Tra						
General Journal	nd Payments - 1 It 11/30/2023	em 2		_	-713,946.63	-713,946.63
Total Chec	ks and Payments				-713,946.63	-713,946.63
Total Uncleare	ed Transactions			_	-713,946.63	-713,946.63
Register Balance as	of 12/31/2023				-713,734.34	417.67
Ending Balance				_	-713,734.34	417.67

8:19 AM 01/10/24

Chambers county ESD 1 Reconciliation Summary 1020 · MONEY MARKET SAVINGS, Period Ending 12/31/2023

	Dec 31, 23	
Beginning Balance Cleared Transactions		714,152.01
Deposits and Credits - 1 item	212.29	
Total Cleared Transactions	212.29	
Cleared Balance		714,364.30
Uncleared Transactions Checks and Payments - 1 item	-713,946.63	
Total Uncleared Transactions	-713,946.63	
Register Balance as of 12/31/2023		417.67
Ending Balance		417.67

 Regular Share Account (*6091) ①
 Available Balance S235,692.84
 Current Balance S235,697.84
 Regular Share Account \$235,697.84

 From Date
 To Date

 ☐ 12/11/2023
 ☐ 01/10/2024
 Q. Search...
 ★ QuickBooks (.qbo)

 Date
 Description
 Amount
 Fee
 Balance

 01/08/2024
 CD Maturitied
 \$235,692.84
 \$235,697.84

Page#: 1 Member#: 36091

Mail Code:

STATEMENT PERIOD 12/01/2023 - 12/31/2023 (31 Days)

CHAMBERS CO EMERGENCY SEVICES D.NO1 821 S. HWY 124 WINNIE, TX 77665

YTD Taxable Dividends: \$7,075.08 YTD Interest: \$.00

Eff Date		Transaction Description REGULAR SHARE ACCOUNT	Tran Amount Amo	unt Inte		rincipal	*****
	12/01 12/31	6274 - 1 YEAR CD PROMOTION 11/ Maturity Date: 01/04/2024			NEW	BALANCE BALANCE	5.00 5.00
		V-1/04/2024		PI	REVIOUS NEW	BALANCE BALANCE	233187.38 233187.38

10:15 AM 01/10/24

Chambers county ESD 1 Reconciliation Detail

1030 - COMMON CENTS CU, Period Ending 12/31/2023

Туре	Date	Num	Name	Clr	Amount	Balance
Beginning Balance Cleared Balance	-					233,187.38 233,187.38
Uncleared Tra						
General Journal	d Payments - 1 i 11/01/2023	tem 4		_	-233,187.38	-233,187.38
Total Check	s and Payments	,			-233,187.38	-233,187.38
Total Uncleare	d Transactions			_	-233,187.38	-233,187.38
Register Balance as	of 12/31/2023			_	-233,187.38	0.00
Ending Balance					-233,187.38	0.00

10:15 AM 01/10/24

Chambers county ESD 1 Reconciliation Summary 1030 · COMMON CENTS CU, Period Ending 12/31/2023

	Dec 31, 23	
Beginning Balance		233,187.38
Cleared Balance		233,187.38
Uncleared Transactions		
Checks and Payments - 1 item	-233,187.38	
Total Uncleared Transactions	-233,187.38	
Register Balance as of 12/31/2023		0.00
Ending Balance		0.00

Chambers county ESD 1 Balance Sheet

As of January 10, 2024

	Jan 10, 24
ASSETS Current Assets	
Checking/Savings 1010 · CHECKING 1011 · CHECKING TEXAS FIRST BANK	-268,562.31 727.98
1020 · MONEY MARKET SAVINGS	417.67
Total Checking/Savings	-267,416.66
Total Current Assets	-267,416.66
TOTAL ASSETS	-267,416.66
LIABILITIES & EQUITY Liabilities Current Liabilities Accounts Payable	
2000 · ACCOUNTS PAYABLE	96,467.90
Total Accounts Payable	96,467.90
Other Current Liabilities 24000 · Payroll Liabilities	3,412.80
Total Other Current Liabilities	3,412.80
Total Current Liabilities	99,880.70
Total Liabilities	99,880.70
Equity 32000 · *Retained Earnings Net Income	-320,994.00 -46,303.36
Total Equity	-367,297.36
TOTAL LIABILITIES & EQUITY	-267,416.66

_	Oct 23	Budget	\$ Over Budget
Ordinary Income/Expense			
Income	0.00	0.00	0.00
4000 · SALES TAX INCOME 4010 · PROPERTY TAX INCOME	0.00 0.00	0.00 63,333.33	0.00 -63,333.33
4020 · COST SHARE ASSISTANCE	0.00	5.00	-5.00
4050 · CONTRIBUTIONS	0.00	0.00	0.00
4060 · BILLING INCOME	0.00		
Total Income	0.00	63,338.33	-63,338.33
Cost of Goods Sold			
50000 · Cost of Goods Sold	0.00		
Total COGS	0.00		
Gross Profit	0.00	63,338.33	-63,338.33
Expense			
5020 · REPAIR & SERVICE - BRUSH 21	0.00	458.33	-458.33
5021 · REPAIR & SERVICE - COMMAND 2	0.00	83.33	-83.33
5022 · REPAIRS & SERVICE - UTILITY 21	0.00		
5023 · REPAIRS & SERVICE - ENGINE 22	0.00		
5024 · REPAIRS & SERVICE - C/R TRAILER	0.00	0.000.00	0.000.00
5025 · REPAIR & SERVICE - ENGINE 21	0.00	2,083.33	-2,083.33
5026 · REPAIR & SERVICE - TANKER 21 5027 · REAPRIS & SERVICE - ADMIN 21	0.00 0.00	625.00 100.00	-625.00 -100.00
5028 · REPAIRS & SERVICE - ADMIN 21	0.00	833.33	-833.33
5040 · FIRE STATION IMPROVEMENTS	0.00	000.00	-000.00
5041 · FIRE STATION MAINTENANCE	0.00		
5042 · OFFICE IMPROVEMENTS	0.00		
5043 · OFFICE MAINTENANCE	0.00		
5044 · WASTE MANAGEMENT	0.00	150.00	-150.00
5045 · TRAINING SIMULATIONS	0.00		
5046 · BUILDING IMPROVEMENTS	0.00	833.33	-833.33
5047 · BUILDING MAINTENANCE	0.00	833.33	-833.33
5050 · DUES -CCFRA	0.00		
5051 · DUES - NFPA	0.00		
5052 · DUES - SAMS	0.00		
5053 · DUES - SFFMA	0.00 0.00		
5054 · DUES - WACC 5056 · DUES - TFC	0.00		
5057 · DUES - IAFC	0.00		
5058 · EQUIP - SPARE SCBA CYLINDERS	0.00		
5059 · EQUIP - INDIVIDUAL FACEPIECES	0.00		
5060 EQUIPMENT PURCHASES	0.00	7,083.33	-7,083.33
5061 · EQUIPMENT - FIRE HYDRANT	0.00		
5062 · EQUIP - REPAIRS / SERVICE	0.00	625.00	-625.00
5063 · EQUIPMENT - BUNKER GEAR	0.00		
5064 · EQUIPMENT - WILDLAND GEAR	0.00		
5065 · EQUIPMENT - VEHICLE EXTRACTION	0.00		
5066 · EQUIPMENT - PORT RADIO	0.00		
5067 · EQUIPMENT - PAGERS	0.00 0.00		
5068 · EQUIPMENT - SCBA 5069 · EQUIPMENT - HAND TOOLS	0.00		
5070 · FLEET - DIESEL TREATMENT	0.00	8.33	-8.33
5071 · FLEET - DIESEL	0.00	625.00	-625.00
5072 · FLEET - GASOLINE	0.00	250.00	-250.00
5073 · FLEET - INSURANCE	0.00	500.00	-500.00
5074 · FLEET - MISC	0.00	229.16	-229.16
5075 · FLEET - PARTS, SERVICE & REPAIR	0.00		
5076 FLEET - ANNUAL INSPECTIONS	0.00		
5077 · FLEET - STRIPING & STICKERS	0.00		
5078 NEW EQUIP - BREATHING AIR	0.00		
5079 · NEW EQUIP - CASCADE SYSTEM	0.00		
5080 · HOSE - 1 3/4 IN 50'X6' LENGTH	0.00		
5081 · HOSE - 5IN 20'X2' LENGTH	0.00		

_	Oct 23	Budget	\$ Over Budget
5082 · HOSE - 1IN FORESTRY 50'X12' LEN	0.00		
5083 · FOAM CLASS A	0.00		
5084 · FOAM - CLASS B	0.00		
5085 · FOAM - MICROBLAZE	0.00		
5086 · ADAPTERS - KEYSTONE FOR E21	0.00		
5087 · ADAPTERS - MISC	0.00		
5088 · LOAN - E21 / T21 INTEREST	0.00		
5200 · UTILITIES - ELECTRIC	0.00	458.33	-458.33
5201 · UTILITIES - NATURAL GAS	0.00	54.16	-54.16
5202 · UTILITIES - WATER	0.00	112.50	-112.50
5204 · UTILITIES - TIME WARNER 5205 · UTILITIES - PHONE/INTERNET	0.00 0.00	354.16	-354.16
5210 · UTILITIES - CELL	0.00	100.00	-100.00
5215 · UTILITIES - WEBSITE	0.00	100.00	100.00
5250 · PAYROLL TAX EXPENSE	0.00	1,221.66	-1,221.66
5500 · DEPRECIATION EXPENSE	0.00	•	•
6200 · PROF FESS ACCOUNTING	0.00	208.33	-208.33
6201 · WSVFD - ACCOUNTING FEES	0.00		
6204 · FEES - COMPTROLLER	0.00	1,666.66	-1,666.66
6205 · BANK FEES	0.00	16.66	-16.66
6206 · INTEREST EXPENSES	0.00	004.00	201.00
6210 · PROF FEES LEGAL	0.00	291.66 700.00	-291.66
6215 · PROF FEES LEGAL RETAINER 6220 · FILING FEES	0.00 0.00	700.00	-700.00
6221 · PUBLIC NOTICE	0.00	6.66	-6.66
6225 · POSTAGE	0.00	10.83	-10.83
6230 · PROF FEES AUDIT	0.00	625.00	-625.00
6235 · PROF FEES OTHER	0.00	541.66	-541.66
6300 · DUES - SAFE - D	0.00	45.83	-45.83
6350 · EQUIPMENT - COMPUTER	0.00		
6351 · TECHNOLOGY - COMP SECURITY	0.00		
66000 · Payroll Expenses	0.00		
Total Expense	0.00	21,734.90	-21,734.90
Net Ordinary Income	0.00	41,603.43	-41,603.43
Other Income/Expense			
Other Income	0.00	00.50	20.50
4061 · OTHER INCOME	0.00	62.50	-62.50 750.00
4070 · INTEREST INCOME 4071 · DIVIDEND INCOME	0.00 0.00	750.00 291.66	-750.00 -291.66
4072 SURPLUS EQUIPMENT SALES	0.00	250.00	-250.00
_			
Total Other Income	0.00	1,354.16	-1,354.16
Other Expense 5090 EQUIP-FIRE RESCUE SUPPLIES	0.00	145.83	-145.83
ASK MY ACCOUNTANT	0.00	145.65	-143.03
5091 · FLEET - CLEANING SUPPLIES	0.00	27.50	-27.50
5093 · LOAN - E22 - PRINCIPLE	0.00	4,888.70	-4.888.70
5094 · 5094 - E22 S/P INTEREST	0.00	844.14	-844.14
5106 · ADVERTISING	0.00		
5150 · INSURANCE - VFD ACCD & SICKNESS	0.00		
5151 · INSURANCE - VFD COMMERCIAL	0.00	708.33	-708.33
5152 · INSURANCE - VFD WORKERS COMP	0.00		
5160 · AWARDS	0.00		
5161 · CERTIFICATIONS	0.00	00.40	00.40
5162 · DINING 5164 · FREIGHT	0.00 0.00	29.16 20.83	-29.16 -20.83
5164 · FREIGHT 5165 · ID CARDS	0.00	20.03	-20.03
5166 · OFFICE SUPPLIES	0.00	129.16	-129.16
5160 · OFFICE SUPPLIES 5167 · REHAB/REFRESHMENTS	0.00	58.33	-58.33
5169 · SANTA ON THE FIRE TRUCK	0.00	291.66	-291.66
5170 · TRAINING	0.00	250.00	-250.00
5171 · TRAVEL/LODGING	0.00		

	Oct 23	Budget	\$ Over Budget
5172 · TRUNK OR TREAT	0.00		
5173 · UNIFORMS	0.00	41.66	-41.66
5174 · FLEET - ENVIRONMENTAL FEE	0.00	8.33	-8.33
5175 · SPECIAL EVENTS	0.00	58.33	-58.33
5176 · WSVFD - CONTRACTED SERVICES	0.00		
5177 · ESD - CONTRACTED SERVICES	0.00	14,583.33	-14,583.33
5190 · STAFF ADMINISTRATOR	0.00	5,000.00	-5,000.00
5195 · STAFF ADMIN ASSISTANT	0.00		
6352 · TECHNOLOGY	0.00	250.00	-250.00
6400 · INSURANCE - ESD BOND	0.00	33.33	-33.33
6401 · INSURANCE - ESD COMMERCIAL	0.00	750.00	-750.00
6402 · INSURANCE - ESD WORKER COM	0.00	1,250.00	-1,250.00
6500 · SAFETY DEPOSIT BOX	0.00		
6510 · SCHOLARSHIP	0.00	333.33	-333.33
Total Other Expense	0.00	29,701.95	-29,701.95
Net Other Income	0.00	-28,347.79	28,347.79
Net Income	0.00	13,255.64	-13,255.64

-	% of Budget	Nov 23	Budget
Onditional Income (France)	70 OI Budget		Buaget
Ordinary Income/Expense Income			
4000 · SALES TAX INCOME	0.0%	67,716.54	0.00
4010 · PROPERTY TAX INCOME	0.0%	0.00	63,333.33
4020 · COST SHARE ASSISTANCE	0.0%	0.00	0.00
4050 · CONTRIBUTIONS		0.00	
4060 · BILLING INCOME		0.00	
Total Income	0.0%	67,716.54	63,333.33
Cost of Goods Sold 50000 · Cost of Goods Sold		0.00	
Total COGS		0.00	
Gross Profit	0.0%	67,716.54	63,333.33
Expense			
5020 · REPAIR & SERVICE - BRUSH 21	0.0%	2,630.94	458.33
5021 · REPAIR & SERVICE - COMMAND 2	0.0%	0.00	83.33
5022 · REPAIRS & SERVICE - UTILITY 21		0.00	
5023 · REPAIRS & SERVICE - ENGINE 22 5024 · REPAIRS & SERVICE - C/R TRAILER		0.00 0.00	
5025 · REPAIR & SERVICE - ENGINE 21	0.0%	0.00	2,083.33
5026 · REPAIR & SERVICE - TANKER 21	0.0%	0.00	625.00
5027 · REAPRIS & SERVICE - ADMIN 21	0.0%	0.00	100.00
5028 · REPAIRS & SERVICE - E22 S/P	0.0%	0.00	833.33
5040 · FIRE STATION IMPROVEMENTS		0.00	
5041 · FIRE STATION MAINTENANCE 5042 · OFFICE IMPROVEMENTS		0.00 0.00	
5043 · OFFICE MAINTENANCE		0.00	
5044 · WASTE MANAGEMENT	0.0%	150.15	150.00
5045 · TRAINING SIMULATIONS		0.00	
5046 · BUILDING IMPROVEMENTS	0.0%	0.00	833.33
5047 · BUILDING MAINTENANCE	0.0%	0.00	833.33
5050 · DUES -CCFRA 5051 · DUES - NFPA		0.00 0.00	
5052 · DUES - SAMS		0.00	
5053 · DUES - SFFMA		0.00	
5054 · DUES - WACC		0.00	
5056 · DUES - TFC		0.00	
5057 · DUES - IAFC 5058 · EQUIP - SPARE SCBA CYLINDERS		0.00 0.00	
5059 · EQUIP - INDIVIDUAL FACEPIECES		0.00	
5060 · EQUIPMENT PURCHASES	0.0%	0.00	7,083.33
5061 · EQUIPMENT - FIRE HYDRANT		0.00	
5062 · EQUIP - REPAIRS / SERVICE	0.0%	0.00	625.00
5063 · EQUIPMENT - BUNKER GEAR		0.00 0.00	
5064 · EQUIPMENT - WILDLAND GEAR 5065 · EQUIPMENT - VEHICLE EXTRACTION		0.00	
5066 · EQUIPMENT - PORT RADIO		0.00	
5067 · EQUIPMENT - PAGERS		0.00	
5068 · EQUIPMENT - SCBA		0.00	
5069 · EQUIPMENT - HAND TOOLS	0.00/	0.00	0.00
5070 · FLEET - DIESEL TREATMENT 5071 · FLEET - DIESEL	0.0% 0.0%	0.00 0.00	8.33 625.00
5071 · FLEET - DIESEL 5072 · FLEET - GASOLINE	0.0%	0.00	250.00
5072 FLEET - INSURANCE	0.0%	0.00	500.00
5074 · FLEET - MISC	0.0%	269.40	229.16
5075 · FLEET - PARTS, SERVICE & REPAIR		0.00	
5076 · FLEET - ANNUAL INSPECTIONS		0.00	
5077 · FLEET - STRIPING & STICKERS 5078 · NEW EQUIP - BREATHING AIR		0.00 0.00	
5079 · NEW EQUIP - GREATHING AIR		0.00	
5080 · HOSE - 1 3/4 IN 50'X6' LENGTH		0.00	
5081 · HOSE - 5IN 20'X2' LENGTH		0.00	

	% of Budget	Nov 23	Budget
5082 · HOSE - 1IN FORESTRY 50'X12' LEN		0.00	
5083 · FOAM CLASS A		0.00	
5084 · FOAM - CLASS B		0.00	
5085 · FOAM - MICROBLAZE		0.00	
5086 · ADAPTERS - KEYSTONE FOR E21		0.00	
5087 · ADAPTERS - MISC		0.00	
5088 · LOAN - E21 / T21 INTEREST	0.00/	0.00	450.00
5200 · UTILITIES - ELECTRIC	0.0%	326.86	458.33
5201 · UTILITIES - NATURAL GAS	0.0%	50.38	54.16
5202 · UTILITIES - WATER 5204 · UTILITIES - TIME WARNER	0.0% 0.0%	101.71 321.79	112.50 354.16
5205 · UTILITIES - PHONE/INTERNET	0.0%	0.00	334.10
5210 · UTILITIES - CELL	0.0%	100.00	100.00
5215 · UTILITIES - WEBSITE	0.070	0.00	100.00
5250 · PAYROLL TAX EXPENSE	0.0%	1,220.00	1,221.66
5500 · DEPRECIATION EXPENSE		0.00	,
6200 · PROF FESS ACCOUNTING	0.0%	0.00	208.33
6201 · WSVFD - ACCOUNTING FEES		0.00	
6204 · FEES - COMPTROLLER	0.0%	1,487.47	1,666.66
6205 · BANK FEES	0.0%	15.00	16.66
6206 · INTEREST EXPENSES	0.00/	0.00	204.00
6210 · PROF FEES LEGAL	0.0%	0.00	291.66
6215 · PROF FEES LEGAL RETAINER	0.0%	700.00	700.00
6220 · FILING FEES 6221 · PUBLIC NOTICE	0.0%	0.00 0.00	6.66
6225 · POSTAGE	0.0%	0.00	10.83
6230 · PROF FEES AUDIT	0.0%	0.00	625.00
6235 · PROF FEES OTHER	0.0%	0.00	541.66
6300 · DUES - SAFE - D	0.0%	0.00	45.83
6350 · EQUIPMENT - COMPUTER		0.00	
6351 · TECHNOLOGY - COMP SECURITY		0.00	
66000 · Payroll Expenses		547.50	
Total Expense	0.0%	7,921.20	21,734.90
Net Ordinary Income	0.0%	59,795.34	41,598.43
Other Income/Expense		,	,
Other Income			
4061 · OTHER INCOME	0.0%	0.00	62.50
4070 · INTEREST INCOME	0.0%	563.18	750.00
4071 · DIVIDEND INCOME	0.0%	0.00	291.66
4072 · SURPLUS EQUIPMENT SALES	0.0%	0.00	250.00
Total Other Income	0.0%	563.18	1,354.16
Other Expense			
5090 EQUIP-FIRE RESCUE SUPPLIES	0.0%	0.00	145.83
ASK MY ACCOUNTANT	0.00/	1,593.76	07.50
5091 · FLEET - CLEANING SUPPLIES	0.0%	0.00	27.50
5093 · LOAN - E22 - PRINCIPLE 5094 · 5094 - E22 S/P INTEREST	0.0% 0.0%	0.00 0.00	4,888.70 844.14
5106 · ADVERTISING	0.076	0.00	044.14
5150 · INSURANCE - VFD ACCD & SICKNESS		0.00	
5151 · INSURANCE - VFD COMMERCIAL	0.0%	0.00	708.33
5152 · INSURANCE - VFD WORKERS COMP		0.00	
5160 · AWARDS		0.00	
5161 · CERTIFICATIONS		0.00	
5162 · DINING	0.0%	0.00	29.16
5164 · FREIGHT	0.0%	0.00	20.83
5165 · ID CARDS		0.00	
5166 · OFFICE SUPPLIES	0.0%	0.00	129.16
5167 · REHAB/REFRESHMENTS	0.0%	0.00	58.33
5169 · SANTA ON THE FIRE TRUCK	0.0%	0.00	291.66
5170 · TRAINING	0.0%	0.00	250.00
5171 · TRAVEL/LODGING		0.00	

_	% of Budget	Nov 23	Budget
5172 · TRUNK OR TREAT		0.00	
5173 · UNIFORMS	0.0%	0.00	41.66
5174 · FLEET - ENVIRONMENTAL FEE	0.0%	0.00	8.33
5175 · SPECIAL EVENTS	0.0%	0.00	58.33
5176 · WSVFD - CONTRACTED SERVICES		0.00	
5177 · ESD - CONTRACTED SERVICES	0.0%	18,420.00	14,583.33
5190 · STAFF ADMINISTRATOR	0.0%	5,000.00	5,000.00
5195 · STAFF ADMIN ASSISTANT		0.00	
6352 · TECHNOLOGY	0.0%	0.00	250.00
6400 · INSURANCE - ESD BOND	0.0%	0.00	33.33
6401 · INSURANCE - ESD COMMERCIAL	0.0%	0.00	750.00
6402 · INSURANCE - ESD WORKER COM	0.0%	0.00	1,250.00
6500 · SAFETY DEPOSIT BOX		0.00	
6510 · SCHOLARSHIP	0.0%	0.00	333.33
Total Other Expense	0.0%	25,013.76	29,701.95
Net Other Income	0.0%	-24,450.58	-28,347.79
Net Income	0.0%	35,344.76	13,250.64

-	\$ Over Budget	% of Budget	Dec 23
Ordinary Income/Expense	Tover Budget	70 Of Buuget	
Income			
4000 · SALES TAX INCOME	67,716.54	100.0%	54,589.88
4010 · PROPERTY TAX INCOME	-63,333.33	0.0%	0.00
4020 · COST SHARE ASSISTANCE	0.00	0.0%	0.00
4050 · CONTRIBUTIONS 4060 · BILLING INCOME			0.00 0.00
Total Income	4,383.21	106.9%	_
Cost of Goods Sold	4,303.21	100.9 %	54,589.88
50000 · Cost of Goods Sold		_	0.00
Total COGS			0.00
Gross Profit	4,383.21	106.9%	54,589.88
Expense			
5020 · REPAIR & SERVICE - BRUSH 21	2,172.61	574.0%	0.00
5021 · REPAIR & SERVICE - COMMAND 2	-83.33	0.0%	0.00
5022 · REPAIRS & SERVICE - UTILITY 21 5023 · REPAIRS & SERVICE - ENGINE 22			0.00 0.00
5024 · REPAIRS & SERVICE - C/R TRAILER			0.00
5025 · REPAIR & SERVICE - ENGINE 21	-2,083.33	0.0%	0.00
5026 · REPAIR & SERVICE - TANKER 21	-625.00	0.0%	3,629.98
5027 · REAPRIS & SERVICE - ADMIN 21	-100.00	0.0%	0.00
5028 · REPAIRS & SERVICE - E22 S/P	-833.33	0.0%	0.00
5040 · FIRE STATION IMPROVEMENTS 5041 · FIRE STATION MAINTENANCE			0.00 0.00
5042 · OFFICE IMPROVEMENTS			0.00
5043 · OFFICE MAINTENANCE			0.00
5044 · WASTE MANAGEMENT	0.15	100.1%	150.15
5045 · TRAINING SIMULATIONS	000.00	0.00/	0.00
5046 · BUILDING IMPROVEMENTS 5047 · BUILDING MAINTENANCE	-833.33 -833.33	0.0% 0.0%	0.00 35.95
5050 · DUES -CCFRA	-000.00	0.070	0.00
5051 · DUES - NFPA			0.00
5052 · DUES - SAMS			0.00
5053 · DUES - SFFMA			0.00
5054 · DUES - WACC 5056 · DUES - TFC			0.00
5056 · DUES - IFC 5057 · DUES - IAFC			0.00 0.00
5058 · EQUIP - SPARE SCBA CYLINDERS			0.00
5059 EQUIP - INDIVIDUAL FACEPIECES			0.00
5060 · EQUIPMENT PURCHASES	-7,083.33	0.0%	0.00
5061 · EQUIPMENT - FIRE HYDRANT	005.00	0.00/	0.00
5062 · EQUIP - REPAIRS / SERVICE 5063 · EQUIPMENT - BUNKER GEAR	-625.00	0.0%	0.00 0.00
5064 · EQUIPMENT - WILDLAND GEAR			0.00
5065 · EQUIPMENT - VEHICLE EXTRACTION			0.00
5066 · EQUIPMENT - PORT RADIO			0.00
5067 · EQUIPMENT - PAGERS			0.00
5068 · EQUIPMENT - SCBA			0.00 0.00
5069 · EQUIPMENT - HAND TOOLS 5070 · FLEET - DIESEL TREATMENT	-8.33	0.0%	0.00
5071 · FLEET - DIESEL	-625.00	0.0%	0.00
5072 · FLEET - GASOLINE	-250.00	0.0%	0.00
5073 · FLEET - INSURANCE	-500.00	0.0%	3,385.00
5074 · FLEET - MISC	40.24	117.6%	191.52
5075 · FLEET - PARTS, SERVICE & REPAIR 5076 · FLEET - ANNUAL INSPECTIONS			0.00 0.00
5076 · FLEET - ANNUAL INSPECTIONS 5077 · FLEET - STRIPING & STICKERS			0.00
5077 FEELT FORKING & GRIGHTERS			0.00
5079 · NEW EQUIP - CASCADE SYSTEM			0.00
5080 · HOSE - 1 3/4 IN 50'X6' LENGTH			0.00
5081 · HOSE - 5IN 20'X2' LENGTH			0.00

	\$ Over Budget	% of Budget	Dec 23
5082 · HOSE - 1IN FORESTRY 50'X12' LEN			0.00
5083 · FOAM CLASS A			0.00
5084 · FOAM - CLASS B			0.00
5085 · FOAM - MICROBLAZE			0.00
5086 · ADAPTERS - KEYSTONE FOR E21			0.00
5087 · ADAPTERS - MISC			0.00
5088 · LOAN - E21 / T21 INTEREST	404.4=	- 4 004	0.00
5200 · UTILITIES - ELECTRIC	-131.47	71.3%	299.29
5201 · UTILITIES - NATURAL GAS	-3.78 -10.79	93.0% 90.4%	51.70 131.55
5202 · UTILITIES - WATER 5204 · UTILITIES - TIME WARNER	-10.79 -32.37	90.4%	312.79
5205 · UTILITIES - PHONE/INTERNET	-32.37	30.370	0.00
5210 · UTILITIES - CELL	0.00	100.0%	100.00
5215 · UTILITIES - WEBSITE			0.00
5250 · PAYROLL TAX EXPENSE	-1.66	99.9%	896.18
5500 · DEPRECIATION EXPENSE			0.00
6200 · PROF FESS ACCOUNTING	-208.33	0.0%	0.00
6201 · WSVFD - ACCOUNTING FEES			0.00
6204 · FEES - COMPTROLLER	-179.19	89.2%	834.52
6205 · BANK FEES	-1.66	90.0%	15.00
6206 · INTEREST EXPENSES 6210 · PROF FEES LEGAL	-291.66	0.0%	0.00 0.00
6215 · PROF FEES LEGAL RETAINER	0.00	100.0%	700.00
6220 · FILING FEES	0.00	100.070	0.00
6221 · PUBLIC NOTICE	-6.66	0.0%	0.00
6225 · POSTAGE	-10.83	0.0%	0.00
6230 · PROF FEES AUDIT	-625.00	0.0%	0.00
6235 · PROF FEES OTHER	-541.66	0.0%	0.00
6300 · DUES - SAFE - D	-45.83	0.0%	0.00
6350 · EQUIPMENT - COMPUTER			0.00
6351 · TECHNOLOGY - COMP SECURITY			0.00
66000 · Payroll Expenses	40.040.70	00.40/	4,268.73
Total Expense	-13,813.70	36.4%	15,002.36
Net Ordinary Income	18,196.91	143.7%	39,587.52
Other Income/Expense			
Other Income 4061 · OTHER INCOME	-62.50	0.0%	0.00
4070 · INTEREST INCOME	-186.82	75.1%	582.47
4071 · DIVIDEND INCOME	-291.66	0.0%	0.00
4072 · SURPLUS EQUIPMENT SALES	-250.00	0.0%	0.00
Total Other Income	-790.98	41.6%	582.47
Other Expense	445.00	0.00/	0.00
5090 EQUIP-FIRE RESCUE SUPPLIES	-145.83	0.0%	0.00
ASK MY ACCOUNTANT 5091 · FLEET - CLEANING SUPPLIES	-27.50	0.0%	3,218.67 0.00
5093 · LOAN - E22 - PRINCIPLE	-4,888.70	0.0%	0.00
5094 · 5094 - E22 S/P INTEREST	-844.14	0.0%	0.00
5106 · ADVERTISING	5	0.070	0.00
5150 · INSURANCE - VFD ACCD & SICKNESS			0.00
5151 · INSURANCE - VFD COMMERCIAL	-708.33	0.0%	0.00
5152 · INSURANCE - VFD WORKERS COMP			0.00
5160 · AWARDS			0.00
5161 · CERTIFICATIONS	00.40	0.00/	0.00
5162 · DINING	-29.16	0.0%	0.00
5164 · FREIGHT	-20.83	0.0%	0.00
5165 · ID CARDS 5166 · OFFICE SUPPLIES	-129.16	0.0%	0.00 0.00
5166 · OFFICE SUPPLIES 5167 · REHAB/REFRESHMENTS	-129.16 -58.33	0.0%	0.00
5169 · SANTA ON THE FIRE TRUCK	-291.66	0.0%	0.00
5170 · TRAINING	-250.00	0.0%	0.00
5171 · TRAVEL/LODGING	-		0.00

	\$ Over Budget	% of Budget	Dec 23
5172 · TRUNK OR TREAT			0.00
5173 · UNIFORMS	-41.66	0.0%	0.00
5174 FLEET - ENVIRONMENTAL FEE	-8.33	0.0%	0.00
5175 · SPECIAL EVENTS	-58.33	0.0%	0.00
5176 · WSVFD - CONTRACTED SERVICES			0.00
5177 · ESD - CONTRACTED SERVICES	3,836.67	126.3%	17,842.67
5190 · STAFF ADMINISTRATOR	0.00	100.0%	0.00
5195 · STAFF ADMIN ASSISTANT			0.00
6352 · TECHNOLOGY	-250.00	0.0%	0.00
6400 · INSURANCE - ESD BOND	-33.33	0.0%	0.00
6401 · INSURANCE - ESD COMMERCIAL	-750.00	0.0%	0.00
6402 · INSURANCE - ESD WORKER COM	-1,250.00	0.0%	0.00
6500 · SAFETY DEPOSIT BOX			0.00
6510 · SCHOLARSHIP	-333.33	0.0%	0.00
Total Other Expense	-4,688.19	84.2%	21,061.34
Net Other Income	3,897.21	86.3%	-20,478.87
Net Income	22,094.12	266.7%	19,108.65

	Budget	\$ Over Budget	% of Budget
Ordinary Income/Expense			
Income	0.00	E4 E00 00	100.00/
4000 · SALES TAX INCOME 4010 · PROPERTY TAX INCOME	0.00 63,333.33	54,589.88 -63,333.33	100.0% 0.0%
4020 · COST SHARE ASSISTANCE	0.00	0.00	0.0%
4050 · CONTRIBUTIONS			
4060 · BILLING INCOME			
Total Income	63,333.33	-8,743.45	86.2%
Cost of Goods Sold 50000 · Cost of Goods Sold			
Total COGS			
Gross Profit	63,333.33	-8,743.45	86.2%
Expense			
5020 · REPAIR & SERVICE - BRUSH 21	458.33	-458.33	0.0%
5021 · REPAIR & SERVICE - COMMAND 2	83.33	-83.33	0.0%
5022 · REPAIRS & SERVICE - UTILITY 21			
5023 · REPAIRS & SERVICE - ENGINE 22			
5024 · REPAIRS & SERVICE - C/R TRAILER 5025 · REPAIR & SERVICE - ENGINE 21	2,083.33	-2,083.33	0.0%
5026 · REPAIR & SERVICE - ENGINE 21	625.00	3,004.98	580.8%
5027 · REAPRIS & SERVICE - ADMIN 21	100.00	-100.00	0.0%
5028 · REPAIRS & SERVICE - E22 S/P	833.33	-833.33	0.0%
5040 · FIRE STATION IMPROVEMENTS			
5041 · FIRE STATION MAINTENANCE			
5042 · OFFICE IMPROVEMENTS			
5043 · OFFICE MAINTENANCE 5044 · WASTE MANAGEMENT	150.00	0.15	100.1%
5045 · TRAINING SIMULATIONS	130.00	0.10	100.170
5046 · BUILDING IMPROVEMENTS	833.33	-833.33	0.0%
5047 · BUILDING MAINTENANCE	833.33	-797.38	4.3%
5050 · DUES -CCFRA			
5051 · DUES - NFPA 5052 · DUES - SAMS			
5052 · DUES - SAMS 5053 · DUES - SFFMA			
5054 · DUES - WACC			
5056 · DUES - TFC			
5057 · DUES - IAFC			
5058 · EQUIP - SPARE SCBA CYLINDERS			
5059 · EQUIP - INDIVIDUAL FACEPIECES	7 002 22	7,002,22	0.00/
5060 · EQUIPMENT PURCHASES 5061 · EQUIPMENT - FIRE HYDRANT	7,083.33	-7,083.33	0.0%
5062 · EQUIP - REPAIRS / SERVICE	625.00	-625.00	0.0%
5063 · EQUIPMENT - BUNKER GEAR			
5064 · EQUIPMENT - WILDLAND GEAR			
5065 · EQUIPMENT - VEHICLE EXTRACTION			
5066 · EQUIPMENT - PORT RADIO 5067 · EQUIPMENT - PAGERS			
5068 · EQUIPMENT - SCBA			
5069 · EQUIPMENT - HAND TOOLS			
5070 · FLEET - DIESEL TREATMENT	8.33	-8.33	0.0%
5071 · FLEET - DIESEL	625.00	-625.00	0.0%
5072 · FLEET - GASOLINE	250.00	-250.00	0.0%
5073 · FLEET - INSURANCE	500.00	2,885.00	677.0%
5074 · FLEET - MISC 5075 · FLEET - PARTS, SERVICE & REPAIR	229.16	-37.64	83.6%
5076 · FLEET - ANNUAL INSPECTIONS			
5077 · FLEET - STRIPING & STICKERS			
5078 · NEW EQUIP - BREATHING AIR			
5079 · NEW EQUIP - CASCADE SYSTEM			
5080 · HOSE - 1 3/4 IN 50'X6' LENGTH			
5081 · HOSE - 5IN 20'X2' LENGTH			

-	Budget	\$ Over Budget	% of Budget
5082 · HOSE - 1IN FORESTRY 50'X12' LEN			
5083 · FOAM CLASS A			
5084 · FOAM - CLASS B			
5085 · FOAM - MICROBLAZE 5086 · ADAPTERS - KEYSTONE FOR E21			
5080 · ADAPTERS - RETSTONE FOR E21			
5088 · LOAN - E21 / T21 INTEREST			
5200 · UTILITIES - ELECTRIC	458.33	-159.04	65.3%
5201 · UTILITIES - NATURAL GAS	54.16	-2.46	95.5%
5202 · UTILITIES - WATER	112.50 354.16	19.05 -41.37	116.9% 88.3%
5204 · UTILITIES - TIME WARNER 5205 · UTILITIES - PHONE/INTERNET	334.10	-41.37	00.3%
5210 · UTILITIES - CELL	100.00	0.00	100.0%
5215 · UTILITIES - WEBSITE			
5250 · PAYROLL TAX EXPENSE	1,221.66	-325.48	73.4%
5500 · DEPRECIATION EXPENSE	200.22	200.22	0.00/
6200 · PROF FESS ACCOUNTING 6201 · WSVFD - ACCOUNTING FEES	208.33	-208.33	0.0%
6204 · FEES - COMPTROLLER	1,666.66	-832.14	50.1%
6205 · BANK FEES	16.66	-1.66	90.0%
6206 · INTEREST EXPENSES			
6210 · PROF FEES LEGAL	291.66	-291.66	0.0%
6215 · PROF FEES LEGAL RETAINER	700.00	0.00	100.0%
6220 · FILING FEES 6221 · PUBLIC NOTICE	6.66	-6.66	0.0%
6225 · POSTAGE	10.83	-10.83	0.0%
6230 · PROF FEES AUDIT	625.00	- 625.00	0.0%
6235 · PROF FEES OTHER	541.66	-541.66	0.0%
6300 · DUES - SAFE - D	45.83	-45.83	0.0%
6350 · EQUIPMENT - COMPUTER			
6351 · TECHNOLOGY - COMP SECURITY 66000 · Payroll Expenses			
Total Expense	21,734.90	-6,732.54	69.0%
Net Ordinary Income	41,598.43	-2,010.91	95.2%
•	, 0 0 0 0	_,0.0.0.	00.270
Other Income/Expense Other Income			
4061 · OTHER INCOME	62.50	-62.50	0.0%
4070 · INTEREST INCOME	750.00	-167.53	77.7%
4071 · DIVIDEND INCOME	291.66	-291.66	0.0%
4072 · SURPLUS EQUIPMENT SALES	250.00	-250.00	0.0%
Total Other Income	1,354.16	-771.69	43.0%
Other Expense			
5090 EQUIP-FIRE RESCUE SUPPLIES ASK MY ACCOUNTANT	145.83	-145.83	0.0%
5091 · FLEET - CLEANING SUPPLIES	27.50	-27.50	0.0%
5093 · LOAN - E22 - PRINCIPLE	4,888.70	-4,888.70	0.0%
5094 · 5094 - E22 S/P INTEREST	844.14	-844.14	0.0%
5106 · ADVERTISING			
5150 · INSURANCE - VFD ACCD & SICKNESS 5151 · INSURANCE - VFD COMMERCIAL	708.33	-708.33	0.0%
5152 INSURANCE - VFD WORKERS COMP	700.55	-700.55	0.070
5160 · AWARDS			
5161 · CERTIFICATIONS			
5162 · DINING	29.16	-29.16	0.0%
5164 · FREIGHT	20.83	-20.83	0.0%
5165 · ID CARDS	129.16	-129.16	0.0%
5166 · OFFICE SUPPLIES 5167 · REHAB/REFRESHMENTS	58.33	-129.16 -58.33	0.0%
5169 · SANTA ON THE FIRE TRUCK	291.66	-291.66	0.0%
5170 · TRAINING	250.00	-250.00	0.0%
5171 · TRAVEL/LODGING			

	Budget	\$ Over Budget	% of Budget
5172 · TRUNK OR TREAT			
5173 · UNIFORMS	41.66	-41.66	0.0%
5174 · FLEET - ENVIRONMENTAL FEE	8.33	-8.33	0.0%
5175 · SPECIAL EVENTS	58.33	-58.33	0.0%
5176 · WSVFD - CONTRACTED SERVICES			
5177 · ESD - CONTRACTED SERVICES	14,583.33	3,259.34	122.3%
5190 · STAFF ADMINISTRATOR	5,000.00	-5,000.00	0.0%
5195 · STAFF ADMIN ASSISTANT			
6352 · TECHNOLOGY	250.00	-250.00	0.0%
6400 · INSURANCE - ESD BOND	33.33	-33.33	0.0%
6401 · INSURANCE - ESD COMMERCIAL	750.00	-750.00	0.0%
6402 · INSURANCE - ESD WORKER COM	1,250.00	-1,250.00	0.0%
6500 · SAFETY DEPOSIT BOX			
6510 · SCHOLARSHIP	333.33	-333.33	0.0%
Total Other Expense	29,701.95	-8,640.61	70.9%
Net Other Income	-28,347.79	7,868.92	72.2%
Net Income	13,250.64	5,858.01	144.2%

-	Jan 1 - 10, 24	Budget	\$ Over Budget
Ordinary Income/Expense			
Income	0.00	0.00	0.00
4000 · SALES TAX INCOME	0.00	0.00	0.00
4010 · PROPERTY TAX INCOME 4020 · COST SHARE ASSISTANCE	0.00 0.00	20,430.11 0.00	-20,430.11 0.00
4020 · COST SHARE ASSISTANCE 4050 · CONTRIBUTIONS	0.00	0.00	0.00
4060 · BILLING INCOME	0.00	0.00	0.00
Total Income	0.00	20,430.11	-20,430.11
Cost of Goods Sold	0.00	20,400.11	20,400.11
50000 · Cost of Goods Sold	0.00	0.00	0.00
Total COGS	0.00	0.00	0.00
Gross Profit	0.00	20,430.11	-20,430.11
Expense			
5020 · REPAIR & SERVICE - BRUSH 21	0.00	147.85	-147.85
5021 · REPAIR & SERVICE - COMMAND 2	328.28	26.88	301.40
5022 · REPAIRS & SERVICE - UTILITY 21	0.00	0.00	0.00
5023 · REPAIRS & SERVICE - ENGINE 22	4,216.38	0.00	4,216.38
5024 · REPAIRS & SERVICE - C/R TRAILER	0.00	0.00	0.00
5025 · REPAIR & SERVICE - ENGINE 21	0.00	672.04	-672.04
5026 · REPAIR & SERVICE - TANKER 21	0.00	201.61	-201.61
5027 · REAPRIS & SERVICE - ADMIN 21	0.00	32.26	-32.26
5028 · REPAIRS & SERVICE - E22 S/P	0.00	268.82	-268.82
5040 · FIRE STATION IMPROVEMENTS	0.00	0.00	0.00
5041 · FIRE STATION MAINTENANCE 5042 · OFFICE IMPROVEMENTS	0.00 0.00	0.00 0.00	0.00 0.00
5043 · OFFICE MAINTENANCE	0.00	0.00	0.00
5044 · WASTE MANAGEMENT	150.15	48.39	101.76
5045 · TRAINING SIMULATIONS	0.00	0.00	0.00
5046 · BUILDING IMPROVEMENTS	0.00	268.82	-268.82
5047 · BUILDING MAINTENANCE	0.00	268.82	-268.82
5050 · DUES -CCFRA	0.00	0.00	0.00
5051 · DUES - NFPA	0.00	0.00	0.00
5052 · DUES - SAMS	0.00	0.00	0.00
5053 · DUES - SFFMA	0.00	0.00	0.00
5054 · DUES - WACC	0.00	0.00	0.00
5056 · DUES - TFC	0.00 0.00	0.00 0.00	0.00 0.00
5057 · DUES - IAFC 5058 · EQUIP - SPARE SCBA CYLINDERS	0.00	0.00	0.00
5059 · EQUIP - INDIVIDUAL FACEPIECES	0.00	0.00	0.00
5060 · EQUIPMENT PURCHASES	68.794.20	2,284.95	66,509.25
5061 · EQUIPMENT - FIRE HYDRANT	0.00	0.00	0.00
5062 EQUIP - REPAIRS / SERVICE	0.00	201.61	-201.61
5063 · EQUIPMENT - BUNKER GEAR	0.00	0.00	0.00
5064 · EQUIPMENT - WILDLAND GEAR	0.00	0.00	0.00
5065 · EQUIPMENT - VEHICLE EXTRACTION	0.00	0.00	0.00
5066 · EQUIPMENT - PORT RADIO	0.00	0.00	0.00
5067 · EQUIPMENT - PAGERS	0.00	0.00	0.00
5068 · EQUIPMENT - SCBA	0.00	0.00	0.00
5069 · EQUIPMENT - HAND TOOLS	0.00 0.00	0.00 2.69	0.00 -2.69
5070 · FLEET - DIESEL TREATMENT 5071 · FLEET - DIESEL	0.00	201.61	-2.09
5071 · FLEET - DIESEL 5072 · FLEET - GASOLINE	0.00	80.65	-201.61 -80.65
5073 · FLEET - GASOLINE 5073 · FLEET - INSURANCE	0.00	161.29	-161.29
5074 · FLEET - MISC	113.70	73.92	39.78
5075 · FLEET - PARTS, SERVICE & REPAIR	0.00	0.00	0.00
5076 · FLEET - ANNUAL INSPECTIONS	0.00	0.00	0.00
5077 · FLEET - STRIPING & STICKERS	0.00	0.00	0.00
5078 · NEW EQUIP - BREATHING AIR	0.00	0.00	0.00
5079 · NEW EQUIP - CASCADE SYSTEM	0.00	0.00	0.00
5080 · HOSE - 1 3/4 IN 50'X6' LENGTH	0.00	0.00	0.00
5081 · HOSE - 5IN 20'X2' LENGTH	0.00	0.00	0.00

	Jan 1 - 10, 24	Budget	\$ Over Budget
5082 · HOSE - 1IN FORESTRY 50'X12' LEN	0.00	0.00	0.00
5083 · FOAM CLASS A	0.00	0.00	0.00
5084 · FOAM - CLASS B	0.00	0.00	0.00
5085 · FOAM - MICROBLAZE	0.00	0.00	0.00
5086 · ADAPTERS - KEYSTONE FOR E21	0.00	0.00	0.00
5087 · ADAPTERS - MISC	0.00	0.00	0.00
5088 · LOAN - E21 / T21 INTEREST	0.00	0.00	0.00
5200 · UTILITIES - ELECTRIC	326.83 104.84	147.85	178.98 87.37
5201 · UTILITIES - NATURAL GAS 5202 · UTILITIES - WATER	150.35	17.47 36.29	114.06
5202 · OTILITIES - WATER 5204 · UTILITIES - TIME WARNER	321.82	114.25	207.57
5205 · UTILITIES - PHONE/INTERNET	0.00	0.00	0.00
5210 · UTILITIES - CELL	100.00	32.26	67.74
5215 · UTILITIES - WEBSITE	0.00	0.00	0.00
5250 · PAYROLL TAX EXPENSE	0.00	394.08	-394.08
5500 · DEPRECIATION EXPENSE	0.00	0.00	0.00
6200 · PROF FESS ACCOUNTING	0.00	67.20	-67.20
6201 · WSVFD - ACCOUNTING FEES	0.00	0.00	0.00
6204 · FEES - COMPTROLLER	0.00	537.63	-537.63
6205 · BANK FEES	0.00	5.37	-5.37
6206 · INTEREST EXPENSES	0.00 0.00	0.00 94.08	0.00 -94.08
6210 · PROF FEES LEGAL 6215 · PROF FEES LEGAL RETAINER	700.00	225.81	-94.06 474.19
6220 - FILING FEES	0.00	0.00	0.00
6221 · PUBLIC NOTICE	0.00	2.15	-2.15
6225 · POSTAGE	0.00	3.49	-3.49
6230 · PROF FEES AUDIT	0.00	201.61	-201.61
6235 · PROF FEES OTHER	0.00	174.73	-174.73
6300 · DUES - SAFE - D	0.00	14.78	-14.78
6350 · EQUIPMENT - COMPUTER	0.00	0.00	0.00
6351 · TECHNOLOGY - COMP SECURITY	0.00	0.00	0.00
66000 · Payroll Expenses	4,279.87	0.00	4,279.87
Total Expense	79,586.42	7,011.26	72,575.16
Net Ordinary Income	-79,586.42	13,418.85	-93,005.27
Other Income/Expense Other Income			
4061 · OTHER INCOME	0.00	20.16	-20.16
4070 · INTEREST INCOME	0.00	241.94	-241.94
4071 · DIVIDEND INCOME	0.00	94.08	-94.08
4072 · SURPLUS EQUIPMENT SALES	0.00	80.65	-80.65
Total Other Income	0.00	436.83	-436.83
Other Expense			
5090 EQUIP-FIRE RESCUE SUPPLIES	0.00	47.04	-47.04
ASK MY ACCOUNTANT	148.02	0.00	148.02
5091 · FLEET - CLEANING SUPPLIES	0.00	8.87	-8.87
5093 · LOAN - E22 - PRINCIPLE	0.00	1,577.00	-1,577.00
5094 · 5094 - E22 S/P INTEREST	0.00	272.30	-272.30
5106 · ADVERTISING	0.00 0.00	0.00 0.00	0.00 0.00
5150 · INSURANCE - VFD ACCD & SICKNESS 5151 · INSURANCE - VFD COMMERCIAL	0.00	228.49	-228.49
5152 · INSURANCE - VFD COMMERCIAL	0.00	0.00	0.00
5160 · AWARDS	0.00	0.00	0.00
5161 · CERTIFICATIONS	0.00	0.00	0.00
5162 · DINING	0.00	9.41	-9.41
5164 · FREIGHT	0.00	6.72	-6.72
5165 · ID CARDS	0.00	0.00	0.00
5166 · OFFICE SUPPLIES	0.00	41.66	-41.66
5167 · REHAB/REFRESHMENTS	0.00	18.82	-18.82
5169 · SANTA ON THE FIRE TRUCK	0.00	94.08	-94.08
5170 · TRAINING	0.00	80.65	-80.65
5171 · TRAVEL/LODGING	0.00	0.00	0.00

	Jan 1 - 10, 24	Budget	\$ Over Budget
5172 · TRUNK OR TREAT	0.00	0.00	0.00
5173 · UNIFORMS	0.00	13.44	-13.44
5174 FLEET - ENVIRONMENTAL FEE	0.00	2.69	-2.69
5175 · SPECIAL EVENTS	0.00	18.82	-18.82
5176 · WSVFD - CONTRACTED SERVICES	0.00	0.00	0.00
5177 · ESD - CONTRACTED SERVICES	21,022.33	4,704.30	16,318.03
5190 · STAFF ADMINISTRATOR	0.00	1,612.90	-1,612.90
5195 · STAFF ADMIN ASSISTANT	0.00	0.00	0.00
6352 · TECHNOLOGY	0.00	80.65	-80.65
6400 · INSURANCE - ESD BOND	0.00	10.75	-10.75
6401 · INSURANCE - ESD COMMERCIAL	0.00	241.94	-241.94
6402 · INSURANCE - ESD WORKER COM	0.00	403.23	-403.23
6500 · SAFETY DEPOSIT BOX	0.00	0.00	0.00
6510 · SCHOLARSHIP	0.00	107.53	-107.53
Total Other Expense	21,170.35	9,581.29	11,589.06
Net Other Income	-21,170.35	-9,144.46	-12,025.89
Net Income	-100,756.77	4,274.39	-105,031.16

		TOTAL			
-	% of Budget	Oct 1, '23 - Jan 10, 24	Budget		
Ordinary Income/Expense					
Income					
4000 · SALES TAX INCOME	0.0%	122,306.42	0.00		
4010 · PROPERTY TAX INCOME	0.0%	0.00	210,430.10		
4020 · COST SHARE ASSISTANCE	0.0%	0.00	5.00		
4050 · CONTRIBUTIONS	0.0%	0.00	0.00		
4060 · BILLING INCOME	0.0%	0.00	0.00		
Total Income	0.0%	122,306.42	210,435.10		
Cost of Goods Sold					
50000 · Cost of Goods Sold	0.0%	0.00	0.00		
Total COGS	0.0%	0.00	0.00		
Gross Profit	0.0%	122,306.42	210,435.10		
GIOSS FIORE	0.070	122,300.42	210,433.10		
Expense					
5020 · REPAIR & SERVICE - BRUSH 21	0.0%	2,630.94	1,522.84		
5021 · REPAIR & SERVICE - COMMAND 2	1,221.3%	328.28	276.87		
5022 · REPAIRS & SERVICE - UTILITY 21	0.0% 100.0%	0.00 4.216.38	0.00 0.00		
5023 · REPAIRS & SERVICE - ENGINE 22 5024 · REPAIRS & SERVICE - C/R TRAILER	0.0%	4,210.30	0.00		
5025 REPAIR & SERVICE - ENGINE 21	0.0%	0.00	6,922.03		
5026 · REPAIR & SERVICE - TANKER 21	0.0%	3,629.98	2,076.61		
5027 · REAPRIS & SERVICE - ADMIN 21	0.0%	0.00	332.26		
5028 · REPAIRS & SERVICE - E22 S/P	0.0%	0.00	2,768.81		
5040 · FIRE STATION IMPROVEMENTS	0.0%	0.00	0.00		
5041 · FIRE STATION MAINTENANCE	0.0%	0.00	0.00		
5042 · OFFICE IMPROVEMENTS	0.0%	0.00	0.00		
5043 · OFFICE MAINTENANCE	0.0%	0.00	0.00		
5044 · WASTE MANAGEMENT	310.3%	450.45	498.39		
5045 · TRAINING SIMULATIONS	0.0%	0.00	0.00		
5046 · BUILDING IMPROVEMENTS	0.0%	0.00	2,768.81		
5047 · BUILDING MAINTENANCE 5050 · DUES -CCFRA	0.0% 0.0%	35.95 0.00	2,768.81 0.00		
5051 · DUES - NFPA	0.0%	0.00	0.00		
5052 DUES - SAMS	0.0%	0.00	0.00		
5053 · DUES - SFFMA	0.0%	0.00	0.00		
5054 · DUES - WACC	0.0%	0.00	0.00		
5056 · DUES - TFC	0.0%	0.00	0.00		
5057 · DUES - IAFC	0.0%	0.00	0.00		
5058 · EQUIP - SPARE SCBA CYLINDERS	0.0%	0.00	0.00		
5059 · EQUIP - INDIVIDUAL FACEPIECES	0.0%	0.00	0.00		
5060 · EQUIPMENT PURCHASES	3,010.8%	68,794.20	23,534.94		
5061 · EQUIPMENT - FIRE HYDRANT	0.0%	0.00	0.00		
5062 · EQUIP - REPAIRS / SERVICE 5063 · EQUIPMENT - BUNKER GEAR	0.0% 0.0%	0.00 0.00	2,076.61 0.00		
5064 · EQUIPMENT - WILDLAND GEAR	0.0%	0.00	0.00		
5065 · EQUIPMENT - VEHICLE EXTRACTION	0.0%	0.00	0.00		
5066 · EQUIPMENT - PORT RADIO	0.0%	0.00	0.00		
5067 · EQUIPMENT - PAGERS	0.0%	0.00	0.00		
5068 · EQUIPMENT - SCBA	0.0%	0.00	0.00		
5069 · EQUIPMENT - HAND TOOLS	0.0%	0.00	0.00		
5070 · FLEET - DIESEL TREATMENT	0.0%	0.00	27.68		
5071 · FLEET - DIESEL	0.0%	0.00	2,076.61		
5072 · FLEET - GASOLINE	0.0%	0.00	830.65		
5073 · FLEET - INSURANCE	0.0%	3,385.00	1,661.29		
5074 · FLEET - MISC	153.8%	574.62	761.40		
5075 · FLEET - PARTS, SERVICE & REPAIR	0.0%	0.00	0.00		
5076 · FLEET - ANNUAL INSPECTIONS	0.0%	0.00	0.00		
5077 · FLEET - STRIPING & STICKERS	0.0%	0.00	0.00		
5078 · NEW EQUIP - BREATHING AIR	0.0% 0.0%	0.00	0.00 0.00		
5079 · NEW EQUIP - CASCADE SYSTEM 5080 · HOSE - 1 3/4 IN 50'X6' LENGTH	0.0%	0.00 0.00	0.00		
5080 · HOSE - 1 3/4 IN 50 X6 LENGTH 5081 · HOSE - 5IN 20'X2' LENGTH	0.0%	0.00	0.00		
OUT HOOL - OHI LU AL LLHOTH	0.070	0.00	0.00		

_	% of Budget	Oct 1, '23 - Jan 10, 24	Budget
5082 · HOSE - 1IN FORESTRY 50'X12' LEN	0.0%	0.00	0.00
5083 · FOAM CLASS A	0.0%	0.00	0.00
5084 · FOAM - CLASS B	0.0%	0.00	0.00
5085 · FOAM - MICROBLAZE	0.0%	0.00	0.00
5086 · ADAPTERS - KEYSTONE FOR E21 5087 · ADAPTERS - MISC	0.0% 0.0%	0.00 0.00	0.00 0.00
5088 · LOAN - E21 / T21 INTEREST	0.0%	0.00	0.00
5200 · UTILITIES - ELECTRIC	221.1%	952.98	1,522.84
5201 · UTILITIES - NATURAL GAS	600.1%	206.92	179.95
5202 · UTILITIES - WATER	414.3%	383.61	373.79
5204 · UTILITIES - TIME WARNER 5205 · UTILITIES - PHONE/INTERNET	281.7% 0.0%	956.40 0.00	1,176.73
5210 · UTILITIES - PHONE/INTERNET	310.0%	300.00	0.00 332.26
5215 · UTILITIES - WEBSITE	0.0%	0.00	0.00
5250 · PAYROLL TAX EXPENSE	0.0%	2,116.18	4,059.06
5500 · DEPRECIATION EXPENSE	0.0%	0.00	0.00
6200 · PROF FESS ACCOUNTING	0.0%	0.00	692.19
6201 · WSVFD - ACCOUNTING FEES	0.0%	0.00	0.00
6204 · FEES - COMPTROLLER 6205 · BANK FEES	0.0% 0.0%	2,321.99 30.00	5,537.61 55.35
6206 INTEREST EXPENSES	0.0%	0.00	0.00
6210 · PROF FEES LEGAL	0.0%	0.00	969.06
6215 · PROF FEES LEGAL RETAINER	310.0%	2,100.00	2,325.81
6220 · FILING FEES	0.0%	0.00	0.00
6221 · PUBLIC NOTICE	0.0%	0.00	22.13
6225 · POSTAGE	0.0% 0.0%	0.00 0.00	35.98 2,076.61
6230 · PROF FEES AUDIT 6235 · PROF FEES OTHER	0.0%	0.00	1,799.71
6300 · DUES - SAFE - D	0.0%	0.00	152.27
6350 · EQUIPMENT - COMPUTER	0.0%	0.00	0.00
6351 · TECHNOLOGY - COMP SECURITY	0.0%	0.00	0.00
66000 · Payroll Expenses	100.0%	9,096.10	0.00
Total Expense	1,135.1%	102,509.98	72,215.96
Net Ordinary Income	-593.1%	19,796.44	138,219.14
Other Income/Expense			
Other Income	0.00/	0.00	207.00
4061 · OTHER INCOME 4070 · INTEREST INCOME	0.0% 0.0%	0.00 1,145.65	207.66 2,491.94
4071 · DIVIDEND INCOME	0.0%	0.00	969.06
4072 · SURPLUS EQUIPMENT SALES	0.0%	0.00	830.65
Total Other Income	0.0%	1,145.65	4,499.31
Other Expense			
5090 EQUIP-FIRE RESCUE SUPPLIES	0.0%	0.00	484.53
ASK MY ACCOUNTANT 5091 · FLEET - CLEANING SUPPLIES	100.0% 0.0%	4,960.45 0.00	0.00 91.37
5093 · LOAN - E22 - PRINCIPLE	0.0%	0.00	16.243.10
5094 · 5094 - E22 S/P INTEREST	0.0%	0.00	2,804.72
5106 · ADVERTISING	0.0%	0.00	0.00
5150 · INSURANCE - VFD ACCD & SICKNESS	0.0%	0.00	0.00
5151 · INSURANCE - VFD COMMERCIAL	0.0%	0.00	2,353.48
5152 · INSURANCE - VFD WORKERS COMP 5160 · AWARDS	0.0% 0.0%	0.00 0.00	0.00 0.00
5160 · AWARDS 5161 · CERTIFICATIONS	0.0%	0.00	0.00
5162 · DINING	0.0%	0.00	96.89
5164 · FREIGHT	0.0%	0.00	69.21
5165 · ID CARDS	0.0%	0.00	0.00
5166 · OFFICE SUPPLIES	0.0%	0.00	429.14
5167 · REHAB/REFRESHMENTS 5169 · SANTA ON THE FIRE TRUCK	0.0% 0.0%	0.00 0.00	193.81 969.06
5170 · TRAINING	0.0%	0.00	830.65
5170 TICAINING 5171 · TRAVEL/LODGING	0.0%	0.00	0.00

		TOTAL			
	% of Budget	Oct 1, '23 - Jan 10, 24	Budget		
5172 · TRUNK OR TREAT	0.0%	0.00	0.00		
5173 · UNIFORMS	0.0%	0.00	138.42		
5174 · FLEET - ENVIRONMENTAL FEE	0.0%	0.00	27.68		
5175 · SPECIAL EVENTS	0.0%	0.00	193.81		
5176 · WSVFD - CONTRACTED SERVICES	0.0%	0.00	0.00		
5177 · ESD - CONTRACTED SERVICES	446.9%	57,285.00	48,454.29		
5190 · STAFF ADMINISTRATOR	0.0%	5,000.00	16,612.90		
5195 · STAFF ADMIN ASSISTANT	0.0%	0.00	0.00		
6352 · TECHNOLOGY	0.0%	0.00	830.65		
6400 · INSURANCE - ESD BOND	0.0%	0.00	110.74		
6401 · INSURANCE - ESD COMMERCIAL	0.0%	0.00	2,491.94		
6402 · INSURANCE - ESD WORKER COM	0.0%	0.00	4,153.23		
6500 · SAFETY DEPOSIT BOX	0.0%	0.00	0.00		
6510 · SCHOLARSHIP	0.0%	0.00	1,107.52		
Total Other Expense	221.0%	67,245.45	98,687.14		
Net Other Income	231.5%	-66,099.80	-94,187.83		
Net Income	-2,357.2%	-46,303.36	44,031.31		

	TOTAL		
=	\$ Over Budget	% of Budget	
Ordinary Income/Expense			
Income			
4000 · SALES TAX INCOME	122,306.42	100.0%	
4010 · PROPERTY TAX INCOME	-210,430.10	0.0%	
4020 · COST SHARE ASSISTANCE 4050 · CONTRIBUTIONS	-5.00 0.00	0.0% 0.0%	
4060 · BILLING INCOME	0.00	0.0%	
<u> </u>			
Total Income	-88,128.68	58.1%	
Cost of Goods Sold			
50000 · Cost of Goods Sold	0.00	0.0%	
Total COGS	0.00	0.0%	
_			
Gross Profit	-88,128.68	58.1%	
Expense			
5020 REPAIR & SERVICE - BRUSH 21	1,108.10	172.8%	
5021 · REPAIR & SERVICE - COMMAND 2	51.41	118.6%	
5022 · REPAIRS & SERVICE - UTILITY 21	0.00	0.0%	
5023 · REPAIRS & SERVICE - ENGINE 22 5024 · REPAIRS & SERVICE - C/R TRAILER	4,216.38	100.0% 0.0%	
5024 · REPAIRS & SERVICE - C/R TRAILER 5025 · REPAIR & SERVICE - ENGINE 21	0.00 -6,922.03	0.0%	
5026 · REPAIR & SERVICE - TANKER 21	1,553.37	174.8%	
5027 · REAPRIS & SERVICE - ADMIN 21	-332.26	0.0%	
5028 · REPAIRS & SERVICE - E22 S/P	-2,768.81	0.0%	
5040 · FIRE STATION IMPROVEMENTS	0.00	0.0%	
5041 · FIRE STATION MAINTENANCE	0.00	0.0%	
5042 · OFFICE IMPROVEMENTS	0.00	0.0%	
5043 · OFFICE MAINTENANCE	0.00 -47.94	0.0% 90.4%	
5044 · WASTE MANAGEMENT 5045 · TRAINING SIMULATIONS	-47.94 0.00	0.0%	
5046 · BUILDING IMPROVEMENTS	-2,768.81	0.0%	
5047 · BUILDING MAINTENANCE	-2,732.86	1.3%	
5050 · DUES -CCFRA	0.00	0.0%	
5051 · DUES - NFPA	0.00	0.0%	
5052 · DUES - SAMS	0.00	0.0%	
5053 · DUES - SFFMA	0.00	0.0%	
5054 · DUES - WACC 5056 · DUES - TFC	0.00 0.00	0.0% 0.0%	
5057 · DUES - IAFC	0.00	0.0%	
5058 · EQUIP - SPARE SCBA CYLINDERS	0.00	0.0%	
5059 EQUIP - INDIVIDUAL FACEPIECES	0.00	0.0%	
5060 · EQUIPMENT PURCHASES	45,259.26	292.3%	
5061 · EQUIPMENT - FIRE HYDRANT	0.00	0.0%	
5062 · EQUIP - REPAIRS / SERVICE	-2,076.61	0.0%	
5063 · EQUIPMENT - BUNKER GEAR 5064 · EQUIPMENT - WILDLAND GEAR	0.00 0.00	0.0% 0.0%	
5065 · EQUIPMENT - VEHICLE EXTRACTION	0.00	0.0%	
5066 · EQUIPMENT - PORT RADIO	0.00	0.0%	
5067 EQUIPMENT - PAGERS	0.00	0.0%	
5068 · EQUIPMENT - SCBA	0.00	0.0%	
5069 · EQUIPMENT - HAND TOOLS	0.00	0.0%	
5070 · FLEET - DIESEL TREATMENT	-27.68	0.0%	
5071 · FLEET - DIESEL 5072 · FLEET - GASOLINE	-2,076.61 -830.65	0.0% 0.0%	
5072 · FLEET - GASOLINE 5073 · FLEET - INSURANCE	1,723.71	203.8%	
5074 · FLEET - MISC	-186.78	75.5%	
5075 · FLEET - PARTS, SERVICE & REPAIR	0.00	0.0%	
5076 · FLEET - ANNUAL INSPECTIONS	0.00	0.0%	
5077 · FLEET - STRIPING & STICKERS	0.00	0.0%	
5078 · NEW EQUIP - BREATHING AIR	0.00	0.0%	
5079 · NEW EQUIP - CASCADE SYSTEM	0.00	0.0%	
5080 · HOSE - 1 3/4 IN 50'X6' LENGTH	0.00	0.0%	
5081 · HOSE - 5IN 20'X2' LENGTH	0.00	0.0%	

	TOTA	L
	\$ Over Budget	% of Budget
5082 · HOSE - 1IN FORESTRY 50'X12' LEN	0.00	0.0%
5083 · FOAM CLASS A	0.00	0.0%
5084 · FOAM - CLASS B	0.00	0.0%
5085 · FOAM - MICROBLAZE 5086 · ADAPTERS - KEYSTONE FOR E21	0.00 0.00	0.0% 0.0%
5086 · ADAPTERS - RETSTONE FOR E21	0.00	0.0%
5088 · LOAN - E21 / T21 INTEREST	0.00	0.0%
5200 · UTILITIES - ELECTRIC	-569.86	62.6%
5201 · UTILITIES - NATURAL GAS	26.97	115.0%
5202 · UTILITIES - WATER	9.82	102.6%
5204 · UTILITIES - TIME WARNER 5205 · UTILITIES - PHONE/INTERNET	-220.33 0.00	81.3% 0.0%
5210 · UTILITIES - CELL	-32.26	90.3%
5215 UTILITIES - WEBSITE	0.00	0.0%
5250 · PAYROLL TAX EXPENSE	-1,942.88	52.1%
5500 · DEPRECIATION EXPENSE	0.00	0.0%
6200 · PROF FESS ACCOUNTING	-692.19	0.0%
6201 · WSVFD - ACCOUNTING FEES	0.00	0.0% 41.9%
6204 · FEES - COMPTROLLER 6205 · BANK FEES	-3,215.62 -25.35	41.9% 54.2%
6206 · INTEREST EXPENSES	0.00	0.0%
6210 · PROF FEES LEGAL	-969.06	0.0%
6215 · PROF FEES LEGAL RETAINER	-225.81	90.3%
6220 · FILING FEES	0.00	0.0%
6221 · PUBLIC NOTICE	-22.13	0.0%
6225 · POSTAGE 6230 · PROF FEES AUDIT	-35.98 -2,076.61	0.0% 0.0%
6235 · PROF FEES OTHER	-1,799.71	0.0%
6300 · DUES - SAFE - D	-152.27	0.0%
6350 · EQUIPMENT - COMPUTER	0.00	0.0%
6351 · TECHNOLOGY - COMP SECURITY	0.00	0.0%
66000 · Payroll Expenses	9,096.10	100.0%
Total Expense	30,294.02	141.9%
Net Ordinary Income	-118,422.70	14.3%
Other Income/Expense		
Other Income 4061 · OTHER INCOME	-207.66	0.0%
4070 · INTEREST INCOME	-1,346.29	46.0%
4071 · DIVIDEND INCOME	-969.06	0.0%
4072 · SURPLUS EQUIPMENT SALES	-830.65	0.0%
Total Other Income	-3,353.66	25.5%
Other Expense		
5090 EQUIP-FIRE RESCUE SUPPLIES	-484.53	0.0%
ASK MY ACCOUNTANT 5091 · FLEET - CLEANING SUPPLIES	4,960.45 -91.37	100.0% 0.0%
5093 · LOAN - E22 - PRINCIPLE	-16,243.10	0.0%
5094 · 5094 - E22 S/P INTEREST	-2,804.72	0.0%
5106 · ADVERTISING	0.00	0.0%
5150 · INSURANCE - VFD ACCD & SICKNESS	0.00	0.0%
5151 · INSURANCE - VFD COMMERCIAL	-2,353.48	0.0%
5152 · INSURANCE - VFD WORKERS COMP 5160 · AWARDS	0.00 0.00	0.0% 0.0%
5160 · AWARDS 5161 · CERTIFICATIONS	0.00	0.0%
5162 · DINING	-96.89	0.0%
5164 · FREIGHT	-69.21	0.0%
5165 · ID CARDS	0.00	0.0%
5166 · OFFICE SUPPLIES	-429.14	0.0%
5167 · REHAB/REFRESHMENTS 5169 · SANTA ON THE FIRE TRUCK	-193.81 -969.06	0.0% 0.0%
5169 · SANTA ON THE FIRE TRUCK 5170 · TRAINING	-830.65	0.0%
5170 TRAINING 5171 TRAVEL/LODGING	0.00	0.0%
	0.00	0.070

	TOTAL		
	\$ Over Budget	% of Budget	
5172 · TRUNK OR TREAT	0.00	0.0%	
5173 · UNIFORMS	-138.42	0.0%	
5174 · FLEET - ENVIRONMENTAL FEE	-27.68	0.0%	
5175 · SPECIAL EVENTS	-193.81	0.0%	
5176 · WSVFD - CONTRACTED SERVICES	0.00	0.0%	
5177 · ESD - CONTRACTED SERVICES	8,830.71	118.2%	
5190 · STAFF ADMINISTRATOR	-11,612.90	30.1%	
5195 · STAFF ADMIN ASSISTANT	0.00	0.0%	
6352 · TECHNOLOGY	-830.65	0.0%	
6400 INSURANCE - ESD BOND	-110.74	0.0%	
6401 · INSURANCE - ESD COMMERCIAL	-2.491.94	0.0%	
6402 INSURANCE - ESD WORKER COM	-4,153.23	0.0%	
6500 · SAFETY DEPOSIT BOX	0.00	0.0%	
6510 · SCHOLARSHIP	-1,107.52	0.0%	
Total Other Expense	-31,441.69	68.1%	
Net Other Income	28,088.03	70.2%	
Net Income	-90,334.67	-105.2%	

					7			ш	500
Λ		$\boldsymbol{\smallfrown}$		n	•	$\boldsymbol{\alpha}$	$\boldsymbol{\tau} \boldsymbol{\neg}$		
A		9	101			100		18	
	_						_		-

Account Nickname: 12-18 Month

Change

Account Name: 12-18 Month

Account Number: x0795 Show full Account number

Date Opened: 10/14/2022

Interest Rate: 3.25%

Year To Date Interest: \$187.89

Prior Year Interest Earned \$5,101.90

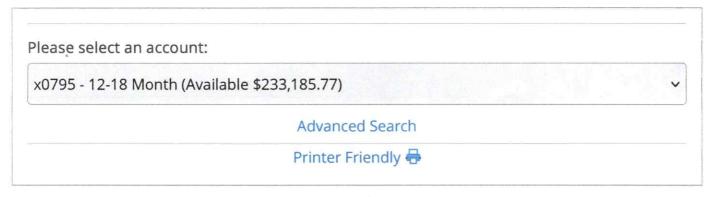
Last Deposit Date: 10/14/2022

Last Interest Amount: \$1,296.50

Last Interest Paid Date: 10/14/2023

Maturity Date: 10/14/2024

Next Interest Payment Date: 01/14/2024



Account History							
Download Fo	or: > Spreadsheet						
Date 🗸	Description	Debits	Credits	Balance			
10/14/2023	Accr Earning PaymentAccr Earning Payment Added to Acct		\$1,296.50	\$235,101.90			
07/14/2023	Accr Earning PaymentAccr Earning Payment Added to Acct		\$1,275.41	\$233,805.40			
04/14/2023	Accr Earning PaymentAccr Earning Payment Added to Acct		\$1,254.59	\$232,529.99			
01/14/2023	Accr Earning PaymentAccr Earning Payment Added to Acct		\$1,275.40	\$231,275.40			

Routing Number: 113122655 | 800-531-1401 Contact Us



© 2024 Prosperity Bank. All Rights Reserved.

10:18 AM 01/10/24

Chambers county ESD 1 Reconciliation Detail

1040 - PROSPERITY BANK, Period Ending 12/31/2023

Туре	Date	Num	Name	Clr	Amount	Balance
Beginning Balance Cleared Balance)					235,101.90 235,101.90
Uncleared Tr Checks ar	ansactions nd Pavments - 1 i	item				
General Journal	11/01/2023	5		_	-235,101.90	-235,101.90
Total Chec	ks and Payments				-235,101.90	-235,101.90
Total Unclear	ed Transactions				-235,101.90	-235,101.90
Register Balance as	of 12/31/2023			_	-235,101.90	0.00
Ending Balance				_	-235,101.90	0.00

10:18 AM 01/10/24

Chambers county ESD 1 Reconciliation Summary 1040 · PROSPERITY BANK, Period Ending 12/31/2023

	Dec 31, 23	
Beginning Balance Cleared Balance	· ·	235,101.90 235,101.90
Uncleared Transactions Checks and Payments - 1 item	-235,101.90	
Total Uncleared Transactions	-235,101.90	
Register Balance as of 12/31/2023		0.00
Ending Balance		0.00

Administrator/ Operations/ Chief Report

ADMINISTRATOR REPORT

January 10, 2024

APPARATUS & EQUIPMENT: The DEF Pump and battery charger were replaced on Engine 22. After the rain the other night Engine 21 will need to see about going in for service, it was raining in the cab. The new rescue has been picked up for warranty work.

Still waiting for part for compressor. We are going to have to begin discussions on getting bids for a new bottle filling station. We have been waiting on this part since August and have had to go to other departments to refill air packs. When we do this, I would like to have an actual electrician come out and look at our building. It seems to have been piece mailed together one to many times and prior to putting in any new costly equipment I want the electrical system in working order.

With permission of the board, I would like to begin getting information and or bids, if you all see fit, in order to get myself a laptop computer. There have been several instances where I could be working remotely, but at this time I am unable to do so. I do understand the sensitivity of the information that is handled and would protect the property and information. I can use my cell phone as a hot spot when needed and will provide a printer/scanner myself. This would also replace the desktop here at the office.

LAST REMINDER ABOUT SAFE-D registration is open for SAFE-D next February in Irving. It will be Feb. 22-44, 2024 at the Irving Convention Center in Irving. Let me know if you are interested in attending. Hotel information will not be available until we register as there is no Host Hotel this next year. We need to go ahead and sign up if anyone is planning on attending. I do not know that I will be attending. I am looking for different conferences and or seminars to attend to keep my knowledge up about the fire service.

Also, with permission of the board I would like to get bids for dirt work for our driveway. I will be getting a bid from Texas Elite, Brandon Brasseaux. If I need to get other, please let me know whom you would like.

Fire Chief's Report

January, 2024

Prepared by G.Hollaway

Our turnout for Santa on the Firetruck was lower than expected, but we also did not receive any negative feedback from the event, so we are hopeful that the event will grow in popularity over the coming years.

The next blood driver for the department will be held on January 12th, 2024.

Deep South picked up Rescue 21 on Monday the 8th to repair an issue with the transmission and address a couple of items on the punch list found at delivery. They have not given an update on the return time. They stated it would be delivered back to us upon completion.

Overall Call volume for 2024 increased 145% with over 300 more calls for service..

SCBA Compressor is still down. We have been unable to get 3M to advise whether or not the part needed for repair has been delivered yet.

Once this unit breaks down, we will be unable to repair it due to it being discontinued by the manufacturer and they are no longer making compatible parts. We can expect to play roughly \$25,000 to \$40,000 for a comparable replacement unit.

Winnie-Stowell Volunteer Fire Department Incident Type by Month

							20	23					
Incident Type	Jan-23	Feb-23	Mar-23	Apr-23	May-23	Jun-23	Jul-23	Aug-23	Sep-23	Oct-23	Nov-23	Dec-23	2023 Total
Structure Fires	0	1	1	1	2	2	3	3	3	3	3	0	22
Vehicle Fires	2	3	2	3	1	2	3	1	3	2	2	2	26
Grass/Marsh Fires	4	7	8	1	3	4	6	12	19	7	3	2	76
Trash/Unauthorized Burn	0	0	0	1	0	0	2	1	3	1	0	2	10
MVA/Jaws Rescue	10	9	9	9	10	6	13	12	6	11	9	8	112
Water Rescue/Recovery	0	0	0	0	0	0	0	0	0	0	0	0	0
Spills/Wash Down	2	3	2	6	0	0	10	3	4	3	0	1	34
Medical/First Responder	51	46	66	54	45	55	64	51	55	57	47	50	641
Investigation/Gas Leak/Power Line	0	0	0	0	2	3	0	0	0	0	0	0	5
Alarms (False, Fire, Smoke, Co)	5	2	3	4	8	5	2	3	10	1	3	5	51
Aircraft Accident	0	0	0	0	0	0	0	0	0	0	0	0	0
Other *	5	6	7	9	9	4	6	8	8	2	5	6	75
Mutual Aid	0	0	0	0	0	0	0	0	0	0	0	0	0
Cancelled/No Response	0	0	0	0	0	0	0	0	0	0	0	0	0
Total	79	77	98	88	80	81	109	94	111	87	72	76	1052

2021 Total = 534 Incidents

2022 Total = 704 Incidents

December 2022 Total = 71 Incidents

^{*} Other = Lift Assist/Public Assist

Winnie-Stowell Volunteer Fire Department Financial Report

Payroll Account Reconciliation

East Chambers	Bank Commercial Chec	cking (Payroll Account)		
Beginning Bank Balar Credits/Transfers	nce			
12/13/2023	Transfer from County F	Funding	\$	1,294.55
Total Credits				
Debits				
12/13/2023	1692 Flores, Jose	Payroll Expense	\$	(290.90)
12/13/2023	1693 Tyler Silcox	Payroll Expense	\$	(484.84)
12/13/2023	1691 Austin Isaacks	Payroll Expense	\$	(581.81)
12/13/2023	1694 Alicia Bourgeois	Accounting Payroll	\$	(50.00)
		Total Debits		
Ending Bank Stateme Outstanding Debits/C				
Outstanding Debits/C	reuits			
11/5/2023	1681 Renner, Aaron	Payroll Expense	\$	96.96
12/13/2023	1694 Bourgeois, Alicia	Accounting Payroll	\$	50.00
Total Pending Total Check Register				
East Chambers	Bank Commercial Chec	cking (Payroll Account) 15	002268	
Bank Balance				
Outstanding Debits/C	redits			
1/12/2023	Transfer from County F	Funding	\$	1,632.46
		Total Outstanding Debits/Credits	5	
Bills Owed				
1/12/2023	Flores, Jose	Payroll Expense	\$	(387.87)
1/12/2023	Austin Isaacks	Payroll Expense	\$	(581.80)
1/12/2023	Renner, Aaron	Payroll Expense	\$	(387.87)
1/12/2023	Alicia Bourgeois	Accounting Payroll	\$	(50.00)
Total Bills		Total Bills Owed		
4/40/0000	EET EETDO	Remaining funds in Checking A	ccount	
1/12/2023	EFT EFTPS	Payroll Tax Expense		
Total Check Register				

East Chambers Ban	k - Commercial (Checking 15000214	
Beginning Bank Balance	1	/1/2024	
Credits/Transfers/Debits			
12/14/2023	DEPOSIT		\$4,163.13
12/14/2023	DEPOSIT		\$683.50
Total Credits			
Checks Cleared			
12/13/2023	VFIS of Texas	Insurance Payment	\$ (3.055.56)

12/13/2023 12/13/2023	Midtex Oil Golden West Industrial	gasoline special event	\$ \$	(1,107.57) (683.50)
Total Cleared Outstanding Debits/Credits				
Total Pending	0/2023 Currently in East Cham	bers Bank - Commercial Checking		

		ng Account 15003361	
Beginning Bank Balance			
Credits/Transfers/Debits	;		
TRANSFER	TRANSFER	Transfer for Payroll	\$ (1,569.45)
TRANSFER	TRANSFER	Transfer for fuel and insurance	\$ (4,163.13)
TRANSFER	TRANSFER	Transfer for fuel	\$ (683.50)
EFT	EFT	Dollar General	\$ (44.33)
EFT	EFT	Amazon	\$ (293.82)
EFT	EFT	Gulfway Lumber	\$ (47.36)
EFT	EFT	Cattleman's Kitchen	\$ (120.70)
EFT	EFT	Gulfway Lumber	\$ (64.26)
EFT	EFT	Hobby Lobby	\$ (18.38)
EFT	EFT	Dollar General	\$ (105.96)

Total Credits		
Checks Pending		
Total Pending		

1/10/2024 Currently in East Chambers Bank County Funding Account

Beginning Bank Balance	1/1/2024	
Credits/Transfers/Debits		
Total Credits		
Total Credits Checks Pending		

Beginning Bank Balance	1/1/2024	
Credits/Transfers		
12/29/2023 DEP	Interest Income	\$ 1.73
Total Credits		
Checks Pending		

Current Cash Assets	
	1/12/2024 East Chambers Bank Commercial Checking (Payroll Account)
	1/10/2024 East Chambers Bank - Commercial Checking 15000214
	1/12/2024 East Chambers Bank - County Funding Account 15003361
	1/10/2024 East Chambers Bank - Benefit Account 15000923
	1/10/2024 Texas First Bank Savings 20080370
,	1/12/2024 Total Cash Assets

\$4,994.71

\$1,294.55 \$6,289.26

-\$1,407.55 \$4,881.71

> \$146.96 \$5,028.67

\$4,994.71

\$1,632.46 **\$6,627.17**

-\$1,407.54 \$5,219.63 (\$224.92) \$4,994.71

\$6,289.94

\$4,846.63

-\$4,846.63

\$0.00 \$6,289.94

\$80,051.13

-\$7,110.89

\$0.00 \$72,940.24

\$8,841.74

\$0.00

\$0.00 \$8,841.74

\$2,034.57

\$1.73

\$0.00 \$2,036.30

\$4,994.71 \$6,289.94 \$72,940.24 \$8,841.74 \$2,036.30 \$95,102.93

Winnie Stowell Volunteer Fire Department Station Attendent Report per Week/Shift

STATION ATTENDANT	Jan 2023 Total Shifts	Jan 2023 Gross Pay	Feb 2023 Total Shifts	Feb 2023 Gross Pay	Mar 2023 Total Shifts	Mar 2023 Gross Pay	Apr 2023 Total Shifts	Apr 2023 Gross Pay	May 2023 Total Shifts	May 2023 Gross Pay	Jun 2023 Total Shifts	Jun 2023 Gross Pay
Jeremy Bivens	24	\$840	3	\$105	3	\$105		\$0		\$0		\$0
Chris Carnahan	0	\$0	0	\$0	0	\$0		\$0		\$0		\$0
Jose Flores	15	\$525	9	\$315	0	\$0	9	\$315	6	\$210		\$0
Austin Isaacks	30	\$1,050	18	\$630	18	\$630	9	\$315	21	\$735	12	\$420
Mahon, JL	3	\$105	0	\$0	0	\$0	3	\$105		\$0		\$0
Aaron Renner	9	\$315	9	\$315	6	\$210		\$0	6	\$210	15	\$525
Logan Ruff	33	\$1,155	15	\$525	27	\$945	27	\$945	15	\$525	21	\$735
Tyler Silcox	0	\$0	0	\$0	0	\$0	3	\$105		\$0		\$0
Total	114	\$3,990	54	\$1,890	54	\$1,890	51	\$1,785	48	\$1,680	48	\$1,680

\$55,031 BFD Starting Salary 20% % Allowed \$11,006 Amount Allowed

														Calend	lar Year Totals	3
STATION ATTENDANT	Jul 2023 Total Shifts	Jul 2023 Gross Pay	Aug 2023 Total Shifts	Aug 2023 Gross Pay	Sep 2023 Total Shifts	Sep 2023 Gross Pay	Oct-2023 Total Shifts	Oct 2023 Gross Pay	Nov 2023 Total Shifts	Nov 2023 Gross Pay	Dec 2023 Total Shifts	Dec 2023 Gross Pay	Total Shifts	Total Gross Pay	20% of BFD Starting Salary	Total Allowed Remaining
Jeremy Bivens		\$0		\$0		\$0		\$0		\$0		\$0	30	\$ 1,050	\$11,006	\$9,956
Chris Carnahan		\$0		\$0		\$0		\$0		\$0		\$0	0	\$ -	\$11,006	\$11,006
Jose Flores	9	\$315	9	\$315	6	\$210	3	\$105	9	\$315	12	\$420	87	\$ 3,045	\$11,006	\$7,961
Austin Isaacks	15	\$525	12	\$420		\$0	21	\$735	18	\$630	12	\$420	186	\$ 6,510	\$11,006	\$4,496
Mahon, JL		\$0		\$0		\$0		\$0		\$0		\$0	6	\$ 210	\$11,006	\$10,796
Aaron Renner	7	\$245	12	\$420	6	\$210	3	\$105		\$0	12	\$420	85	\$ 2,975	\$11,006	\$8,031
Logan Ruff	12	\$420	15	\$525	6	\$210	9	\$315		\$0		\$0	180	\$ 6,300	\$11,006	\$4,706
Tyler Silcox	27	\$945	14	\$490	9	\$315	3	\$105	15	\$525		\$0	71	\$ 2,485	\$11,006	\$8,521
Total	70	\$2,450	62	\$2,170	27	\$945	39	\$1,365	42	\$1,470	36	\$1,260	645	\$22,575		

Equipment or Supply Purchases

Adjourn